DOI: 10.47191/jefms Impact Factor: 6.228

ADVANCED SCIENCES INDEX-SCORE



An Open Access International Journal

JOURNAL OF ECONOMICS, FINANCE AND MANAGEMENT STUDIES

Explore your Research to the world.....

"Journal of Economics, Finance And Management Studies is a leading international journal for publication of new ideas."

VOLUME 04 YEAR 2021

www.ijefm.co.in

email: editor@ijefm.co.in

DOI: 10.47191/jefms Impact Factor: 6.228

Explore your Research to the world......

"Journal of Economics, Finance And Management Studies is a leading international journal for publication of new ideas."

Why Publish with JEFMS?

- 1) We provide full open access.
- 2) DOI of each published article.
- 3) The article will be uploaded after publication in the following indexing services: Google Scholar, Index Copernicus, DRJI, Cite Factor, ISI, Euro pub, Academia, Zenodo, Scribd etc. (Many more)
- 4) Fast response, peer review, and fast publication.
- 5) Global International knowledge sharing.
- 6) A digitally signed e-certificate will be provided to the author for a published article.
- 7) Yearly Subscription.










































Publisher:

Journal of Economics, Finance And Management Studies Editor & Chief

International Category Code (ICC): ICC-0502 International Journal Address (IJA):

IJA.ZONE/26447065

IJA.ZONE/264470650504



email: editor@ijefm.co.in

EDITORIAL MEMBERS JOURNAL OF ECONOMICS, FINANCE AND MANAGEMENT STUDIES

DR ABDULVOHID KHABIBULLEVICH ABDULLAZIZOV

ASSOCIATE PROFESSOR

Acting Head of the Department of Russian Language and Literature, Namangan State University.

WILBERT MANYANGA (DPHIL IN MARKETING)

LECTURER IN THE DEPARTMENT OF MARKETING

Chinhoyi University of Technology (CUT),3 Zesa Camp, Chitambo, Chinhoyi, Zimbabwe

DR CAM CALDWELL (PH.D., BUSINESS ADMINISTRATION)

AMERICAN UNIVERSITY IN THE EMIRATES (VISITING PROFESSOR) 2020 Dubai, United Arab Emirates

DR. MUHAMMAD ABD ELMONEM EBRAHEEM(PHD. IN HOTEL MANAGEMENT)

Associate Professor, Faculty of Tourism and Hotels Minia University Egypt - el Minia - Nasser Street, Egypt

DR.V.MOHANASUNDARAM(PH.D.(MANAGEMENT))

PROFESSOR, DEPARTMENT OF MANAGEMENT STUDIES, VIVEKANANDHA INSTITUTE OF INFORMATION AND MANAGEMENT STUDIES.

D.No.8.28/30 Ellapalayam, Kumarankadu, Mallasamutharam Post, Namakkal Dt, Pin: 637 503 Tamilnadu, India

DR. ASSUNTA DI VAIO(PH.D. IN BUSINESS ADMINISTRATION)

ASSOCIATE PROFESSOR IN BUSINESS ADMINISTRATION AT UNIVERSITY OF NAPLES "PARTHENOPE" (SCIENTIFIC AREA: 13.B1)

University of Naples "Parthenope" Palazzo Pacanowski - Via Generale Parisi, 13 Dir. B – 3rd floor - room 317 - 80132 Naples (Italy)

REMON SAMIR FOUAD ATTALLAH (PHD DEGREE: HOTEL MANAGEMENT)

HR & TRAINING MANAGER

COSTA | Egypt - Jordan

SIMON GRIMA(PH.D (MELIT) BANKING AND FINANCE)

DEPARTMENT OF INSURANCE, FACULTY OF ECONOMICS, MANAGEMENT AND ACCOUNTANCY, UNIVERSITY OF MALTA

DR DILFUZAHON K. ISRAILOVA (ECONOMIC SCIENCES)

ASSOCIATE PROFESSOR OF "ORGANIZATION OF INDUSTRIAL PRODUCTION" AT THE ANDIJAN INSTITUTE OF MECHANICAL ENGINEERING Andijan city, Khabibi street

DR MAMAJAN A. MAMATOV(DOCTOR OF PHILOSOPHY IN ECONOMICS)

DEPUTY DEAN FOR RESEARCH, FACULTY OF ECONOMICS, TASHKENT STATE UNIVERSITY OF ECONOMICS

Syrdarya region, Gulistan city

NURUL MOHAMMAD ZAYED (PH.D IN MANAGEMENT SCIENCES)

ASSISTANT PROFESSOR & HEADDEPARTMENT OF REAL ESTATE FACULTY OF BUSINESS & ENTREPRENEURSHIP DAFFODIL INTERNATIONAL UNIVERSITY, DHAKA, BANGLADESH.

House # 216/B (2nd Floor), Elephant Road, New market, Dhaka-1205, Bangladesh

IBRAHIM MOHAMMED LAWAL (PH.D DOCTOR OF PHILOSOPHY IN ECONOMICS)

DEPARTMENT OF ECONOMICS, FACAULTY OF SOCIAL SCIENCES, UNIVERSITY OF MAIDUGURI, BORNO STATE

Blk 2, Flt 1, Abba Kawu's Residence Lagos Street opp. Govt House behind Abba Kawu's plaza Maiduguri. Borno State. Nigeria

DR. R. B. SHARMA (PH.D.IN ACCOUNTING)

ASSISTANT PROFESSOR DEPARTMENT OF ACCOUNTING COLLEGE OF BUSINESS ADMINISTRATION BRIEF RESUME PRINCE SATTAMBIN ABDUL AZIZ UNIVERSITY AL KHARJ, KINGDOMOF SAUDI ARABIA

Kingdom of Saudi Arabia

GAFAR OLANREWAJU YUSUF (PH.D IN MANAGEMENT)

PUBLIC ADMINISTRATION STUDIES DEPARTMENT, ADMINISTRATIVE STAFF COLLEGE OF NIGERIA (ASCON) TOPO BADAGRY LAGOS STATE

Nigeria

ADELAJDA MATUKA (Ph.D in Quantitative Methods for Economic Policy)

UNIVERSITY OF MACERATA DEPARTMENT OF ECONOMICS AND LAW Via Crescimbeni 14, Italy

DR. SAMAR RAHI (PH.D., LECTURER/MARKETING CONSULTANT)

ASSOCIATE LECTURER/DISSERTATION SUPERVISOR FOR MBA/M.PHIL. STUDENTS AT INTI COLLEGE MALAYSIA. * VISITING LECTURER/DISSERTATION SUPERVISOR FOR MBA STUDENTS AT MUST, MALAYSIA.

House #2-4/3M, Block Gong Badak, Universiti Sultan Zain Al Abidin, Terengganu, Malaysia.

DR SHAMSIDDIN A. ALLAYAROV (ECONOMIC SCIENCES)

HEAD OF THE DEPARTMENT OF MANAGEMENT AND MARKETING, TASHKENT FINANCIAL INSTITUTE

R MARTABO M. DADAJONOVA (ECONOMIC SCIENCES)

Associate Professor of "Organization of Industrial Production" Andijan Institute of Mechanical Engineering

Andijan city, Hamid Olimjon street

SABER ADLY SHAKER ABDEL RAHMAN (PHD: ECONOMICS AND FOREIGN TRADE IN THE ECONOMICS OF EDUCATIONAL SERVICES)

ASSOCIATE PROFESSOR: DEPARTMENT OF ECONOMICS AND FOREIGN TRADE, – FACULTY OF COMMERCE AND BUSINESS ADMINISTRATION, – HELWAN UNIVERSITY 4th district, 2nd neighborhood, October city, Egypt

AGUGUOM THEOPHILUS ANAEKENWA (PHD IN ACCOUNTING)

LECTURER 1/ COORDINATOR (ACCOUNTING & FINANCE DEPT.) AUGUSTINE UNIVERSITY, ILARA-EPE, LAGOS STATE.

Nigeria

EZEJIOFOR RAYMOND ASIKA (PH.D. IN ACCOUNTING)

ADJUNCT LECTURER, PAUL UNIVERSITY, AWKA, NIGERIA Nigeria

YUSUF JA'AFAR (PHD. IN ACCOUNTING)

BUDGET DESK OFFICER (BDO), DEPARTMENT OF FINANCE AND ACCOUNTS, NATIONAL BOARD FOR ARABIC AND ISLAMIC STUDIES (NBAIS) HEADQUARTERS, KADUNA-NIGERIA

Nigeria

DR. AFEF KHALIL (PHD IN MANAGEMENT SCIENCE (SPECIALTY: ACCOUNTING))

Assistant teacher at the University of Tunis Carthage (UTC)-Tunisia.

Tunisia (Africa)

MOHAMMAD SAHABUDDIN (PHD IN BUSINESS ECONOMICS)

UNIVERSITI MALAYSIA PERLIS

BANGLADESH

POPOOLA MUFUTAU AKANMU (PH.D IN BUSINESS ADMINISTRTION)

Adesina College of Education Share, Nigeria - Post Held:- Lecturer *Nigeria*

DR. OMER ALLAGABO OMER MUSTAFA (PHD. IN ECONOMICS)

Assistant professor of Economics, Banking and Finance.

Africa (Sudan)

ABBAS JUMAAH AL-WAELI (PHD IN MANAGEMENT AND ECONOMICS)

Associate Professor: University of Chicago, Department of English, September 2016 to Present.

Malaysia

NASHAT ALI ALMASRIA (PHD IN ACCOUNTING AND FINANCE)

Full Time Lecturer at Philadelphia University at business school (accounting department) since 2019 to present

Jordan-Irbid

DR. NAFTALY GISORE MOSE (PH.D. IN ECONOMICS)

RESEARCHER, UNIVERSITY OF ELDORET.

Kenva

JOSE POCAS RASCAO (PHD IN MANAGEMENT INFORMATION SYSTEMS)

Polytechnic Institute of Set $ilde{\mathbf{A}}^{\circ}$ bal Higher School of Business Sciences Portugal

SOHAIL AHMAD JAVEED (PH.D. IN ACCOUNTING AND FINANCE)

NANJING AGRICULTURAL UNIVERSITY, CHINA.

China

DAMIANUS ABUN (PH.D. IN MANAGEMENT AND ECONOMICS)

VICE PRESIDENT FOR FINANCE/ FACULTY OF THE COLLEGE OF BUSINESS OF DIVINE WORD COLLEGE OF VIGAN AND DIVINE WORD COLLEGE OF LAOAG *Philippines*

BOMANI MAPETO (PHD IN MANAGEMENT)

DEPARTMENT OF BUSINESS, MANAGEMENT AND ENTREPRENEURSHIP CENTRE FOR BUSINESS, MANAGEMENT, ENTREPRENEURSHIP AND GENERAL EDUCATION Zimbabwe

IVETA FODRANOVA (PH.D. IN ECONOMICS)

University of Economics in Bratislava, Faculty of Commerce, Department of Services and Tourism

Bratislava

MOHAMMAD IRFAN (PH.D. IN MANAGEMENT STUDIES)

ASSOCIATE PROFESSOR, CMR INSTITUTE OF TECHNOLOGY, BANGALORE INDIA

AREE SAEED MUSTAFA (PHD IN ACCOUNTING)

LECTURER IN ACCOUNTING DEPARTMENT- DUHOK UNIVERSITY.

Iraq

ABDURASHID SULTANOVICH ALTIEV (PH.D. IN ECONOMICS)

HEAD OF ''LAND USE'' DEPARTMENT OF TASHKENT INSTITUTE OF IRRIGATION AND AGRICULTURAL MECHANIZATION ENGINEERS

Uzbekistan

DR. NAVJIT SINGH (PH.D. IN MARKETING)

Associate Professor University School of Business Chandigarh University

INDIA

DR. MADE SETINI S.KOM., M.M. (PH.D. IN ECONOMICS AND BUSINESS)

Computer Technology, Management and Business Sciences College Indonesia

MOHD KHAIRY BIN KAMARUDIN (PH.D. IN ISLAMIC ECONOMICS)

SENIOR LECTURER (DS51): ACADEMY OF ISLAMIC CIVILISATION, FACULTY OF SOCIAL SCIENCE AND HUMANITIES, UNIVERSITI TEKNOLOGI MALAYSIA Malaysia

PROF. DR. YOUNES MEGDADI (PH.D. IN BUSINESS ADMINISTRATION)

MARKETING DEPARTMENT, FACULTY OF BUSINESS, AMMAN ARAB UNIVERSITY Jordan

DR. NAFTALY GISORE MOSE, (Ph.D. IN ECONOMICS)

LECTURER (ECONOMICS) UNIVERSITY OF ELDORET

Kenya

ABDELKADER DERBALI (PH.D. IN MANAGEMENT SCIENCES)

ASSISTANT PROFESSOR AT THE COMMUNITY COLLEGE, TAIBAH UNIVERSITY, KIGDOM OF SAUDI ARABIA ASSISTANT PROFESSOR AT THE HIGHER INSTITUTE OF INFORMATICS AND MANAGEMENT OF KAIROUAN, KAIROUAN UNIVERSITY, TUNISIA Saudi Arabia

DR. MUHAMMAD FAREED (PH.D. IN HRM)

International Senior Lecturer, School of Business Management (SBM), Universiti Utara Malaysia (UUM)

Malaysia

FADHEELAH SALMAN DAWOOD AL QARAWYI (PH.D. IN BUSINESS ADMINISTRATION)

University of Baghdad - College of administration and Economics ${\it Baghdad}$

TAYYAB ZEESHAN SHAHID (PH.D. IN ECONOMICS)

TEACHING ASSISTANT IN "INSTITUTE OF AGRICULTURAL & RESOURCE ECONOMICS, UNIVERSITY OF AGRICULTURE, FAISALABAD"

Faisalabad

MUNA KAMEL HAMAD (PH.D. IN ACCOUNTING)

DIRECTOR OF ACCOUNTS DEPARTMENT WITH BAGHDAD UNIVERSITY AND AL NAHRAIN UNIVERSITY.

Iraq - Baghdad

DR. P GOVINDASAMY (Ph.D. IN BUSINESS ADMINISTRATION - COMMERCE (FINANCE))

VELS INSTITUTE OF SCIENCE TECHNOLOGY AND ADVANCED STUDIES *India*

DR. EISSA ABDO ALI ABDO AL-HOMAIDI (PH.D. IN ACCOUNTING AND FINANCE (BANKING))

DEPARTMENT OF COMMERCE, ALIGARH MUSLIM UNIVERSITY

India

HASSAN TAWAKOL AHMED FADUL MOHMMED (PH.D. IN BUILDING ECONOMETRIC MODELS)

Associate Professor and Regional Trainer University of Khartoum Development studies And Research Institute (DSRI)

JEFMS VOLUME 04 ISSUE 10 OCTOBER

THE EFFECT OF FREE CASH FLOW AS A MODERATING VARIABLE ON THE INFLUENCE OF COMPANY SIZE AND LIQUIDITY ON DIVIDEND POLICY

ZHANG ZHIXIANG

UNIVERSITAS PRIMA INDONESIA, MEDAN

https://doi.org/10.47191/jefms/v4-i10-01

THE EFFECT OF AUDITOR INDEPENDENCE AND ETHICS ON AUDIT QUALITY WITH AUDIT FEE AS A MODERATING VARIABLE IN PUBLIC ACCOUNTING FIRMS IN MEDAN

OING YIXIN

Universitas Prima Indonesia, Medan

https://doi.org/10.47191/jefms/v4-i10-02

THE INFLUENCE OF CONVENIENCE, BENEFITS, SECURITY AND TRUST ON THE INTEREST IN USING FINANCIAL TECHNOLOGY IN OVO APPLICATIONS AS A DIGITAL PAYMENT

¹Nicholas Tanoto,² Indah Monica,³ Grasela,⁴ Namira Ufrida Rahmi ¹,²,³,⁴Department of Accounting, Faculty of Economics, Universitas Prima Indonesia, Indonesia

https://doi.org/10.47191/jefms/v4-i10-03

ARRANGEMENT OF STREET VENDORS (PKL) IN PROVIDING CONTRIBUTION TO REGIONAL INCOME (PAD) MATARAM CITY

¹IDA AYU PRAMANASARI,² LULUK FADLIYANTI,³IHSAN ROIS,⁴ ABDUL MANAN ¹,²,³,⁴MAGISTER OF ECONOMIC ECONOMIC AND BUSINESS FACULTY, UNIVERSITY OF MATARAM, INDONESIA

https://doi.org/10.47191/jefms/v4-i10-04

TAX PROBLEMS IN THE HYPOTHESIS OF INVENTORIES NOT FOUND IN THE COMPANY

MARIA SILVIA AVI

Full Professor in Business Administration Management Department- Ca'Foscari Venezia S. Giobbe - Cannaregio 873- 30121 Venezia (Italy) ORCID ID: orcid.org/0000-0003-11164-4410

https://doi.org/10.47191/jefms/v4-i10-05

EVALUATION OF CURRENT ASSETS STRUCTURE OF AQUACULTURE FIRMS LISTED ON VIETNAM'S STOCK MARKET

NGUYEN HOAN

HANOI UNIVERSITY OF NATURAL RESOURCES AND ENVIRONMENT, VIETNAM

https://doi.org/10.47191/jefms/v4-i10-06

THE ROLE AND IMPORTANCE OF PERSONNEL MOTIVATION IN FOOD INDUSTRY ENTERPRISES

DILAFRUZ KURBONOVA ANVARJON QIZI

Management Development Institute of Singapore in Tashkent, Senior Lecturer https://doi.org/10.47191/jefms/v4-i10-07

MODERATING EFFECT OF POLITICAL INSTABILITY ON ICT AND ECONOMIC GROWTH NEXUS IN KENYA: ARDL BOUND - CO-INTEGRATION APPROACH

- ¹MATUNDURA ERICKSON, ² DR. ELVIS KIANO, ³ DR. ALFRED SEREM
- ¹PhD student Moi University Box 1125 Eldoret
- ²LECTURER MOI UNIVERSITY BOX 39100 ELDORET
- LECTURER MOI UNIVERSITY 39100 ELDORET

https://doi.org/10.47191/jefms/v4-i10-08

THE ROLE OF LEADERSHIP AND COMPETENCE IN IMPROVING WORK MOTIVATION AND PERFORMANCE OF COOPERATIVE EMPLOYEES

¹Moch Anas Kurniawan, ² Nurul Qomariah, ³ Dwi Cahyono ¹, ², ³Universitas Muhammadiyah Jember

https://doi.org/10.47191/jefms/v4-i10-09

MONEY SUPPLY AND STOCK PRICES – A CASE STUDY OF NIGERIA

DR. OGBONNA UDOCHUKWU GODFREY

DEPARTMENT OF BANKING AND FINANCE, COLLEGE OF MANAGEMENT AND SOCIAL SCIENCES RHEMA UNIVERSITY ABA, NIGERIA

https://doi.org/10.47191/jefms/v4-i10-10

PUBLIC INVESTMENT FOR HEALTH IN VIETNAM: THE CURRENT STATE AND POLICY RECOMMENDATIONS

NGUYEN VIET HOANG

THE BOARD OF CONSTRUCTION INVESTMENT PROJECT MANAGEMENT IN TRIEU SON DISTRICT; AND PHD CANDIDATE IN VIETNAM NATIONAL UNIVERSITY, HANOI

https://doi.org/10.47191/jefms/v4-i10-11

THE ABILITY OF MOTIVATION TO MODERATE THE EFFECTS OF COMPETENCE AND ORGANIZATIONAL COMMITMENT ON HONORARY TEACHER PERFORMANCE

¹Kustini Kustini, ²Daisy Marthina Rosyanti ,³ Mentari Clara Dewanti ¹,²,³Universitas Pembangunan Nasional Jawa Timur, Surabaya Indonesia https://doi.org/10.47191/jefms/v4-i10-12

THE EFFECT OF FUNCTIONAL VALUES AND EMOTIONAL VALUES ON SATISFACTION AND INTENTION TO REPURCHASE HALAL HERBAL PRODUCTS

- ¹Humam Santosa Utomo, ²Sari Listyorini
- ¹Universitas Pembangunan Nasional Veteran Yogyakarta, Indonesia
- ²Universitas Diponegoro, Semarang, Indonesia

https://doi.org/10.47191/jefms/v4-i10-13

DEVELOPMENT OF BANCASSURANCE DISTRIBUTION CHANNEL OF MILITARY INSURANCE CORPORATION IN COMMERCIAL BANKS IN VIETNAM

- ¹NGUYEN ZEN NGUYEN, ²THI XUAN HUONG LÊ, ³THI HUONG TRAM LE
- 1,2 University of Labour and Social Affairs, Hanoi

https://doi.org/10.47191/jefms/v4-i10-14

THE EFFECTS OF ACCOUNTING AND MARKET INDICATORS TOWARDS STOCK RETURN OF AMMAN STOCK EXCHANGE INDEX CONSTITUENTS

- 1AHMAD ABDALLAH AHMED ALSWALMEH,2 NURADLI RIDZWAN SHAH BIN MOHD DALI,
- 3 AREEN ZUHAIR ALTA'ANI
- 1 , 3 PhD, Faculty of Economics and Muamalat, University Sains Islam Malaysia, Nilai, Negeri Sembilan
- ²ASSOCIATE PROFESSOR, UNIVERSITI SAINS ISLAM MALAYSIA, FACULTY OF ECONOMICS AND MUAMALAT, NILAI, NEGERI SEMBILAN.

https://doi.org/10.47191/jefms/v4-i10-15

THE EFFECT OF DEBT RATIO, PROFIT RATIO, AUDIT OPINION AND SIZE ON AUDIT DELAY OF SOE COMPANIES THAT HAVE GO PUBLIC IN 2016-2020

- 1 MICHELLE, 2 SARAH YEN ZILAY,
- 3 TASYA, 4 VELENSSA
- 1 , 2 , 3 Department of Accounting, Faculty of Economics, Universitas Prima Indonesia, Medan

https://doi.org/10.47191/jefms/v4-i10-16

THE ROLE OF PROMOTION AND SERVICE QUALITY IN INCREASING CONSUMER SATISFACTION AND LOYALTY IN PAWNSHOPS

- ¹Nurul Qomariah,² Mohammad Krisna Murti Pangestu,
- ³ Toni Herlambang, 4 Ni Nyoman Putu Martini
- 1,2,3,4Universitas Muhammadiyah Jember

https://doi.org/10.47191/jefms/v4-i10-17

KOPERASI PEGAWAI REPUBLIK INDONESIA (KPRI) MEMBER PARTICIPATION ON COOPERATIVE DEVELOPMENT IN MATARAM

- ¹Yulinda Ramdlan, ² Muhammad Irwan,
- 3IHSAN Ro'IS
- 1 ,2,3Master of Economic, Faculty of Economics and Business, University of Mataram https://doi.org/10.47191/jefms/v4-i10-18

EFFECT OF INCOME AND EXPENSE ON TAX WITH PROFIT BEFORE TAX AS INTERVENING VARIABLE (EMPIRICAL STUDY ON BANKING COMPANIES LISTED ON THE INDONESIA STOCK EXCHANGE)

- ¹ERIC TANESA, ² GALUMBANG HUTAGALUNG,
- ³ENDA NOVIYANTI SIMORANGKIR
- 1,2,3Universitas Prima Indonesia, Indonesia

https://doi.org/10.47191/jefms/v4-i10-19

TOURISTS' DECISION MAKING IN CHOOSING DESTINATION PLACE

VIRGINIA MANDASARI UPN VETERAN JAWA TIMUR, INDONESIA

https://doi.org/10.47191/jefms/v4-i10-20

THE EFFECT OF NON-INTEREST INCOME ON THE PERFORMANCE OF SELECTED DEPOSIT MONEY BANKS IN NIGERIA

Dr. Ogbonna Udochukwu Godfrey

DEPARTMENT OF BANKING AND FINANCE, COLLEGE OF MANAGEMENT AND SOCIAL SCIENCES, RHEMA UNIVERSITY ABA, NIGERIA

https://doi.org/10.47191/jefms/v4-i10-21

THE EFFECT OF LEADERSHIP AND WORK ENVIRONMENT ON WORK SATISFACTION WITH MOTIVATION AS INTERVENING VARIABLES IN PT CIPTA TPI (MNCTV)

¹ZAINAL ABIDIN, ²IMAM WIBOWO, ³IWAN KURNIAWAN SUBAGJA

 1 , 2 , 3 Universitas Krisnadwipayana Campus Unkris Jatiwaringin PO BOX 7774/Jat CM Jakarta 13077, Indonesia

https://doi.org/10.47191/jefms/v4-i10-22

TAX CONCESSION IN LIFE INSURANCE IN ALGERIA

- ¹ATHMANE ALLAM, ²NADIA BOUGARNE
- 1 PhD, university of Akli M'hand Oulhadj, Bouira.
- ² PhD student, university of Akli M'hand Oulhadj, Bouira

https://doi.org/10.47191/jefms/v4-i10-23

DETERMINANTS OF CONSUMERS' PATRONAGE OF COMMERCIAL BANKS IN SOUTHWEST, NIGERIA

- ¹Funsho Tajudeen Kolapo, ²Nurudeen Afolabi Sofoluwe
- 1 EKITI STATE UNIVERSITY, ADO-EKITI, NIGERIA.
- ²Olabisi Onabanjo University, Ago-Iwoye, Nigeria.

https://doi.org/10.47191/jefms/v4-i10-24

INFLUENCE OF INTERNAL FACTORS OF THE ENTERPRISE ON THE PERFORMANCE-BASED PAYFOR EMPLOYEES

TRAN THI MINH PHUONG

FACULTY OF HUMAN RESOURCE MANAGEMENT, UNIVERSITY OF LABOR AND SOCIAL AFFAIRS, VIETNAM

https://doi.org/10.47191/jefms/v4-i10-25

THE EFFECT OF AUDITOR QUALITY, LIQUIDITY, PROFITABILITY, AND SOLVENCY ON GOING CONCERN AUDIT OPINIONS ON PROPERTY AND REAL ESTATE COMPANIES LISTED ON IDX IN 2016-2020

¹LIVY TANIA, ²TRESYA ASTRI IVO SIMANJUNTAK, ³THOMAS FIRDAUS HUTAHAEAN ¹,²,³DEPARTMENT OF ACCOUNTING, FACULTY OF ECONOMICS, UNIVERSITAS PRIMA INDONESIA, MEDAN

https://doi.org/10.47191/jefms/v4-i10-26

PRODUCTION AND DISRUPTIONS OF PRAWN AND CRAB: BASIS FOR SUPPLY CHAIN MANAGEMENT STRATEGIES

¹IAN B. ARCEGA, ²ANGELA B. CASIOS, ³FRITZ JUDE B. ALMEIDA, ⁴VALERIE B. BALLOS ¹, ², ³, ⁴COLLEGE OF MANAGEMENT, CAPIZ STATE UNIVERSITY, ROXAS CITY CAPIZ, PHILIPPINES https://doi.org/10.47191/jefms/v4-i10-27

THE CAPITAL STRUCTURE AND IT'S IMPACT ON THE PROFITABILITY OF THE FMCG COMPANIES IN INDIA – A STUDY

DR. AMALESH PATRA

Assistant Professor, Department of Commerce Calcutta Girls' College, Kolkata West Bengal, India

https://doi.org/10.47191/jefms/v4-i10-28

ANALYSIS OF ORGANIZATIONAL PERFORMANCE THROUGH ENVIRONMENTAL UNCERTAINTY AND BUSINESS STRATEGY: CASE STUDY OF GARUDA INDONESIA

¹Sulastri Irbayuni, ²Ayundha Evanthi

1,2Universitas Pembangunan Nasional Veteran Jawa Timur, Surabaya, Indonesia https://doi.org/10.47191/jefms/v4-i10-29

THE INDIGENOUS PEOPLE'S INNOVATION COPYRIGHT AND LEGAL CONSEQUENCES: A CASE STUDY OF THE PLANT CHOPPER MACHINE IN MULIA ASIH FARMER GROUP, CENTRAL KALIMANTAN, INDONESIA

¹Suriansyah Murhaini, ² Bhayu Rhama, ³Herry Panca Jaya, ⁴Ferry Setiawan ¹, ², ³, ⁴Universitas Palangka Raya, Kota Palangka Raya, Indonesia https://doi.org/10.47191/jefms/v4-i10-30

CORPORATE SUSTAINABILITY MSMES: HALALAN THAYYIBAN INDUSTRY IN EAST JAVA INDONESIA

- ¹Puji Handayati, ² Sulis Rochayatun, ³Meldona, ⁴Ahmad Djalaludin, ⁵Rosmiza Bidin
- ¹FACULTY OF ECONOMICS, UNIVERSITAS NEGERI MALANG -INDONESIA
- ², POSTGRADUATE DOCTORAL PROGRAM FACULTY OF ECONOMICS, UNIVERSITAS NEGERI MALANG-INDONESIA
- ⁴Ahmad Djalaludin, Maulana Malik Ibrahim UIN Malang-Indonesia
- 5 ROSMIZA BIDIN, UNIVERSITY PUTRA MALAYSIA

https://doi.org/10.47191/jefms/v4-i10-31

Journal of Economics, Finance and Management Studies

ISSN (print): 2644-0490, ISSN (online): 2644-0504

Volume 4 Issue 10 October 2021

Article DOI: 10.47191/jefms/v4-i10-09, Impact Factor: 6.228

Page No. 1880-1892

The Role of Leadership and Competence in Improving Work Motivation and Performance of Cooperative Employees



Moch Anas Kurniawan¹, Nurul Qomariah², Dwi Cahyono³

1,2,3 Universitas Muhammadiyah Jember

ABSTRACT: The purpose of this study was to determine the effect of leadership and competence on employee motivation and performance at the Indonesian Employee Cooperative Center (PKP-RI) Jember Regency.. This research is a quantitative research with a survey approach and uses a measuring instrument in the form of a questionnaire. The population is all employees of PKP-RI Jember Regency, totaling 130 people, all of which are used as research samples, so they are called saturated samples. Instrument testing using validity and reliability tests. The analytical technique used in this research is the Structural Equation Model (SEM) using WarpPLS. The results of the analysis show that leadership and competence have an effect on work motivation. Competence has no effect on employee performance, while work motivation and leadership affect the performance of PKP-RI employees in Jember Regency.

KEYWORDS: Leadership, Competence, Employee Performance and Work Motivation

I. INTRODUCTION

There are three economic sectors that handle various business activities in economic life. The three sectors of economic power are the state sector, the private sector and the cooperative sector. To achieve a just and prosperous society, the three sectors of economic power must be interconnected and cooperate well and regularly. In carrying out the appropriate economy is a cooperative. According to Law Number 25 of 1992 concerning cooperative principles, cooperatives as people's economic organizations aim to promote the welfare of members in particular and society in general and to participate in building the national economic order in order to create an advanced, just and prosperous society based on Pancasila and the Law. 1945 Constitution. By taking into account the position and objectives of the cooperative, it can be seen that the role of cooperatives is very important in growing and developing the economic potential of the people. In the current era of globalization, people are required to always do their best to meet their needs.

Cooperatives are business entities whose birth was based on the mind as a business group of people, not a collection of capital. Therefore, cooperatives cannot be separated from the efficiency measure for their business, even though the main goal of cooperatives is to try to increase the prosperity of its members. In order to achieve this goal, cooperatives always strive to be able to work efficiently, so that any costs incurred in the field of organization must be covered by the income of the cooperative as a company. Although cooperatives are business entities that prioritize the interests of their members, cooperatives still have to improve organizational performance in both financial and non-financial fields. This is because the current business competition is increasing. The success of cooperatives can be seen from the main performance indicators ("https://mitradhuafa.com/5-indikator-kinerja-utama-koperasi/," 2019). There are 5 indicators of cooperative performance, namely (1) the first indicator in measuring cooperative performance is the application of cooperative principles; (2) the second indicator is found in the common business or economic interests of members; (3) the next third indicator is the commitment of cooperative members; (4) the fourth indicator is about service, where the cooperative's business relationship to its members is of a service nature, not just an ordinary buying and selling transaction; (5) The last or fifth indicator as the main performance indicator of cooperatives is cooperation.

To achieve the performance indicators of this cooperative, it takes the best performance than cooperative employees. Performance can be interpreted as the work achieved by a person in carrying out the tasks assigned to him based on skills, experience, and seriousness and time (Hasibuan, 2018). Whereas (Mangkunegara, 2010) said that performance is the result of work in quality and quantity achieved by an employee in carrying out his duties in accordance with the responsibilities given to him. Performance is the result of work that can be achieved by a person or group of people in an organization in accordance with

their respective authorities and responsibilities, in an effort to achieve the goals of the organization concerned, not violating the law and in accordance with morals and ethics. (Azhad, Anwar, & Qomariah, 2015). (Mathis & Jackson, 2011) states that performance is basically what employees do and don't do. Employee performance is what affects how much they contribute to the organization which includes: output quantity, output quality, output period, attendance at work, cooperative attitude. In improving employee performance is influenced by several factors. Factors that are predicted to increase employee performance include: leadership factors, employee competencies and work motivation.

One of the factors that can improve a person's performance at work is the leadership in the organization. (Nawawi, 2008) states that leadership is the ability of a person (i.e. leader or leader) to influence others (i.e. those who are led or his followers), so that other people behave as desired by the leader. Leadership in terms of Islamic teachings, is an activity to guide, guide, guide, and show the way that is blessed by Allah SWT. Leaders and managers, especially the top leaders and top managers, are the determining factors in the success or failure of an organization and business. Whether in the business world or in education, health, corporate, religious, social, political, state government, and others, the quality of leaders determines the success of an institution or organization (Simamora, 2006). Leadership if it is associated with employee performance in an organization is very closely related. Leaders who can set a good example for employees will do the best work for the organization. A good leader is a leader who can invite employees to be able to improve individual performance and organizational performance. There have been many studies linking leadership and performance. Study (Sugiyatmi, Minarsih, & Edward Gagah, 2016), (Wardani, Cahyono, & Herlambang, Toni Qomariah, 2017), (Hafifi, Qomariah, & Arifin, 2018), (Sya'roni, Herlambang, & Cahyono, 2018), (Priyono, Qomariah, & Winahyu, 2018), (Andriani, Kesumawati, & Kristiawan, 2018), (Kurniawati & Tobing, 2019), (Qomariah, Hermawan, Isnaini, & Azhad, 2020), (Chandra et al., 2020), (Qomariah, Warsi, & Sanosra, 2020) stated that leadership has a positive effect on teacher performance. While research (Qomariah, 2012) states that leadership has no effect on lecturer performance.

The next factor that can also improve employee performance is employee competence. Competence is the ability to carry out a job or task based on knowledge and skills and supported by the work attitude required by the work itself (Azhad et al., 2015). Competence is a basic characteristic of a person that allows him to provide superior performance in certain jobs, roles and situations. In other words, the relationship of human resource development competence with performance, shows that competence is often used as the main criterion to determine the work of employees such as professional, managerial or senior managers. (Sutrisno, 2015). Competence is a characteristic that is related to the effectiveness of individual performance when doing work or basic characteristics related to casual or causality with criteria that become a reference, performing effectively at work or in certain situations. Competence is an individual's ability to carry out something as a result of the learning process (Hutapea, 2008). The relationship between employee competence and employee performance is very close, because employees who have competence according to their expertise in their work will be able to complete the job very well. Vice versa, employees who do not have competence in the field of work will produce work that is sometimes not as expected by the organization. Study (Pinca, 2015), (Rande, 2016), (Ataunur & Ariyanto, 2015), (Setiawati, 2017), (Adam & Kamase, 2019), (Mustikawati & Qomariah, 2020), (Prahiawan, Sultan, & Tirtayasa, 2017), (Rahim, Syech, & Zahari, 2017), (Mananeke, Mandey, & Mufidah, 2014) states that the competencies possessed by employees can improve employee performance. While research (Bahri, Basalamah, Kamse, & Bijang, 2018) states that competence has no effect on employee performance in an organization.

Work motivation is also a factor that can improve a person's performance in an organization. Several definitions of motivation can be quoted from several textbooks. (Robbins & Coulter, 2010) argues that motivation is the desire to do as a willingness to expend a high level of effort for organizational goals, which is conditioned by the ability of that effort to meet an individual need. In organizational life, including working life in business organizations., the aspect of work motivation absolutely gets serious attention from managers (S. P. Siagian, 2015). Giving encouragement as a form of motivation, it is important to do to increase employee morale so that they can achieve the results desired by management (Gomes, 2010). The relationship between motivation, work passion and optimal results has a linear form in the sense that by providing good work motivation, the employee's work passion will increase and work results will be optimal in accordance with the set performance standards. Passion for work as a form of motivation can be seen, among others, from the level of employee attendance, responsibility for the work time that has been set (Hariandja, 2007). Strong work motivation of employees will contribute to individual performance and organizational performance. Employees must have a strong work motivation in order to provide positive values for themselves and the institution. Several studies on work motivation related to performance have been carried out. Study (Ardianti, Qomariah, & Wibowo, 2018), (Mayangsari, Restianti, Saputra, & Rahadi, 2020), (Sari, Qomariah, & Setyowati, 2020), (Hidayah & Tobing, 2018), (Istanti, Gs, Budianto, Noviandari, & Sanusi, 2020), (Basalamah, 2017), (Permana, Aima, Ariyanto, & Nurmahdi, 2019), (Atikah & Qomariah, 2020), (Kurniawan, Qomariah, & Winahyu, 2019), (Wijianto, Cahyono, & Qomariah, 2020), (Utomo, Qomariah, & Nursaid, 2019), (Qomariah, Hermawan, et al., 2020), (Harin, 2014), (Djamaludin, 2009), (Sujana, 2012) states that

the work motivation of employees can improve employee performance. Study (Muhammad Arifin, 2015) and (Astuti, Subagyo, & Adriyanto, 2011) states that work motivation cannot improve employee performance.

Employee performance is a factor that needs attention from the organization in order to compete with other organizations. In addition to employee performance, what also needs attention is the motivation of employees at work. The work motivation of these employees needs to get attention from the leadership of the organization. This is because if employees have good work motivation then employee performance will also be good. (Mangkunegara, 2010) suggests that there are 2 (two) techniques for motivating employees, namely: (1) techniques for meeting employee needs, meaning that fulfilling employee needs is the fundamental underlying work behavior. (2) persuasive communication technique, is one of the techniques to motivate employees' work which is done by influencing employees extra logically. This technique is formulated with the term "AIDDAS" namely Attention, Interest, Desire, Decision, Action, and Satisfaction. In its application, the leader must first pay attention to employees about the importance of the goals of a job so that employees' interest in the implementation of work arises. Thus, employees will work with high motivation and feel satisfied with the results of their work. Many factors can increase the work motivation of an employee. Several factors that allegedly can increase employee motivation are leadership and employee competence.

One of the factors that can increase employee motivation is leadership in an organization. Leadership is a science that studies comprehensively about how to direct, influence, and supervise others to do tasks in accordance with planned orders. Leaders and leadership are like a coin that cannot be separated, in the sense that they can be studied separately but must be seen as one unit. A leader must have a leadership spirit, and the leadership spirit possessed by a leader cannot be obtained quickly and immediately but is a process that is formed from time to time until it finally crystallizes in a characteristic (Hasibuan, 2016). Several studies on the relationship between leadership and work motivation have been carried out and the results show that there is support and there is conflict between one study and another. Study (Belrhiti, Damme, Belalia, & Marchal, 2020; Demirhan, Gezginci, & RN, 2020; Fonseca & Costa, 2020; Iman & Lestari, 2019; Khaliq, Usman, & Ahmed, 2021; Sappe, Rante, Tuhumena, & Bharanti, 2016; M. Siagian, 2018; Susanthi & Setiawan, 2014) states that leadership can increase employee motivation in working in an organization.

The next factor that can also increase employee motivation in an organization is the competence or expertise possessed by employees. Competence is a person's knowledge, skills, and abilities to complete their tasks cognitively, effectively, and psychomotorically as well as possible (Hutapea, 2008). According to competency theory and performance theory, if someone has expertise or competence in accordance with the field of work, then the work motivation of the employee will increase because the employee has self-confidence that he can complete his duties well. Several studies linking competence with work motivation have been carried out with mixed results. Study (Meidita, 2019; Ngattemin & Arumwati, 2012; Prahiawan et al., 2017; Rahim et al., 2017; Zubaidah, 2016), (Indarti, 2018; Parashakti, Fahlevi, & Ekhsan, 2020; Supriadi, Suharto, & Sodikin, 2018) states that employee competence can increase employee work motivation.

The Center for Cooperative Employees of the Republic of Indonesia (PKP-RI) Jember Regency PKP-RI houses 65 cooperatives and as many as 17,541 active members. Several business units were developed by (PKP-RI) Jember Regency in order to improve the welfare of cooperative members. The financial performance (PKP-RI) of Jember Regency for the last 5 (five) years is shown in Table 1.

Table 1. Cooperative Income (PKP-RI) Jember Regency

Year	Total Income (IDR)	% Increase	
2016	48.051.055.778		
2017	48.605.472.890	1,2 %	
2018	48.834.672.879	0,5 %	
2019	51.961.165.921	6,4%	
2020	57.186.254.077	10,1%	

Source: (PKP-RI) Jember Regency

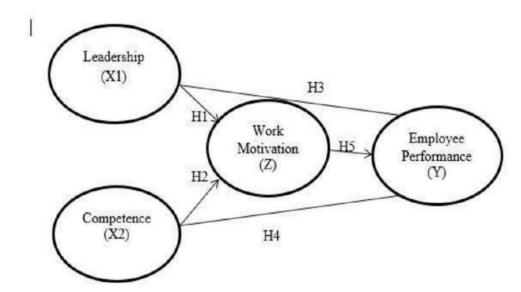
Based on the data in Table 1. it can be concluded that the income of cooperatives has increased, but the increase is not consistent and significant. From the percentage increase, it can be seen that the increase is not stable, it can be considered that the performance of employees in carrying out their duties is less than optimal so that the percentage increase in income cannot be optimized every year. Based on the theory of improving employee performance and motivation based on competence and leadership in organizations that exist in the institution or organization and also based on research that has been carried out by

several researchers and based on the problems contained in the PKP-RI Jember Regency, the research hypothesis that can be developed in In this research, there are 5 (five) research hypotheses. The hypotheses in this study are:

- H1: Leadership has an effect on employee work motivation.
- H2: Competence affects employee work motivation
- H3: Employee competence has an effect on employee performance.
- H4: Leadership has an effect on employee performance.
- H5: Work motivation affects employee performance

Based on the research hypothesis that has been developed, the conceptual framework of this research is presented in Figure 1.

Figure 1. Conceptual Framework



The research conducted at PK-PRI Jember Regency has 5 (five) objectives, namely: (1) to determine the influence of leadership on work motivation; (2) to determine the effect of competence on work motivation; (3) to determine the influence of leadership on employee performance; (4) to determine the effect of competence on employee performance; (5) to determine the effect of work motivation on employee performance. The theoretical contribution of this research to the study of human resource management is related to increasing work motivation and employee performance. This research also contributes to the PK-PRI Jember regency organization related to increasing employee motivation and performance.

This study uses a quantitative approach, where this approach basically uses a deductive-inductive approach. This approach departs from a theoretical framework, the ideas of experts, as well as the understanding of researchers based on their experiences, then developed into problems and proposed solutions to obtain justification (verification) or rejection in the form of field empirical data documents (Sugiyono, 2013). There are 3 (three) kinds of variables in this study, namely independent variables (leadership/X1 and competence/X2). The second is the intervening variable (motivation/Z), and the third is the dependent variable (employee performance).

The population in this study were all operating employees under the auspices of the Republic of Indonesia Employee Cooperative Center (PKP-RI) Jember Regency, totaling 130 members. (Arikunto, 2013) states that if the sample is less than 100, it is better to take all of them. However, if the number of subjects is large, it can be taken between 10%-15% or 20%-25% or more. Referring to the opinion above and based on the considerations that have been put forward, the number of samples used is 130 respondents. Thus the sampling technique used in this study is saturated sampling or census.

This study uses data analysis techniques with Partial Least Square (PLS) analysis tools. (Ghozali, 2016) states Partial Least Square PLS is a powerful analytical method because it does not assume the data must be with a certain scale measurement, the data can be nominal, categorical, ordinal, interval and ratio, the number of samples is small. Partial Least Square (PLS) is an analytical method that is soft modeling because it does not assume the data must be with a certain scale measurement, which means the number of samples can be small (under 100 samples). Analysis of PLS is carried out in three stages: (1) analysis of the outer model; (2) inner model analysis; (3) and hypothesis testing.

IV. RESULT AND DISCUSSION

Research Variable Descriptive Statistics Results

Leadership Variables

The first indicator of leadership (X1.1) is dominated by agreeable answers with a frequency of 85 respondents or 65.38%. In the second indicator (X1.2), dominated by agreeable answers with a frequency of 106 respondents or 81.54%. In the third indicator (X1.3), dominated by answers agree with the frequency of 74 respondents or 56.92%. In the fourth indicator (X1.4), dominated by agreeable answers with a frequency of 94 respondents or 72.31%. In the fifth indicator (X1.5), dominated by agreeable answers with a frequency of 85 respondents or 65.38%. In the sixth indicator (X1.6), dominated by answers agree with f 90 respondents or 69.23%. In the eighth indicator (X1.8), dominated by agreeable answers with a frequency of 83 respondents or 63.85%.

Competence Variables

The results of descriptive statistical analysis for the competence variable for the first indicator (X2.1), were dominated by strongly agree answers with a frequency of 58 respondents or 44.62%. In the second indicator (X2.2), dominated by agreeable answers with a frequency of 63 respondents or 48.46%. In the third indicator (X2.3), dominated by agreeable answers with a frequency of 63 respondents or 48.46%. In the fourth indicator (X2.4), dominated by agreeable answers with a frequency of 63 respondents or 48.46%

Motivation Variables

The results of the descriptive statistical analysis for the motivation variable in the first indicator (Z.1), were dominated by agreeable answers with a frequency of 115 respondents or 88.46%. In the second indicator (Z.2), dominated by agreeable answers with a frequency of 99 respondents or 76.15%. In the third indicator (Z.3), it is dominated by agreeable answers with a frequency of 104 respondents or 80%. In the fourth indicator (Z.4), it is dominated by agreeable answers with a frequency of 104 respondents or 80%. In the fifth indicator (Z.5), dominated by agreeable answers with a frequency of 105 respondents or 80.77%. In the sixth indicator (Z.6), dominated by the answer agree with f 98 respondents or 75.38%.

Employee Performance Variables

The results of descriptive statistical analysis for employee performance variables are known to be the first indicator (Y.1), dominated by agreeable answers with a frequency of 63 respondents or 48.46%. In the indicator (Y.2), it is dominated by agreeable answers with a frequency of 73 respondents or 56.15%. In the third indicator (Y.3), it is dominated by agreeable answers with a frequency of 68 respondents or 52.31%. In the fourth indicator (Y.4), it is dominated by agreeable answers with a frequency of 60 respondents or 46.15%. In the fifth indicator (Y.5), dominated by agreeable answers with a frequency of 55 respondents or 42.31%. In the sixth indicator (Y.6), it is dominated by the answer agreeing with f 50 respondents or 38.46%.

INDUCTIVE STATISTICAL ANALYSIS RESULTS

Convergent Validity

Convergent validity is an analytical tool that aims to test the correlation between indicators and constructs. This test uses 2 (two) indicators, namely reliability indicators and convergent validity. Indicator reliability can be seen from the correlation between the indicator score and the construct score (loading factor) with the criteria for the loading factor value of each indicator greater than 0.7 so that it can be said to be valid. The convergent validity indicator of the measurement model can be seen from the Average Variance Extracted (AVE) with the criteria for the AVE value greater than 0.5 (Ghozali, 2013). The convergent validity value is presented in Table 1. Based on the data in Table 1., it can be seen that the convergent validity value for all variables is above 0.7 so it can be concluded that all variables meet the convergent validity criteria.

Table 1. Convergent Validity of Research Variables

Indicator	Normalized Pattern Loading	Information
KP(X1.1)	0.805	Valid
KP(X1.2)	0.747	Valid
KP(X1.3)	0.834	Valid
KP(X1.4)	0.802	Valid
KP(X1.5)	0.771	Valid
KP(X1.6)	0.782	Valid

The Role of Leadership and Competence in Improving Work Motivation and Performance of Cooperative Employees

KP(X1.7)	0.815	Valid
KP(X1.8)	0.822	Valid
KM(X2.1)	0.808	Valid
KM(X2.2)	0.873	Valid
KM(X2.3)	0.844	Valid
KM(X2.4)	0.799	Valid
MK(Z.1)	0.839	Valid
MK(Z.2)	0.851	Valid
MK(Z.3)	0.811	Valid
MK(Z.4)	0.798	Valid
MK(Z.5)	0.866	Valid
MK(Z.6)	0.828	Valid
KK(Y.1)	0.818	Valid
KK(Y.2)	0.836	Valid
KK(Y.3)	0.833	Valid
KK(Y.4)	0.815	Valid
KK(Y.5)	0.741	Valid
KK(Y.6)	0.758	Valid

Discriminant Validity

Measurement of discriminant validity can be done by comparing the value of the square root of the AVE with the correlation between constructs in the model with the criterion that the value of the square root of AVE must be greater than the correlation between constructs. The next criterion is Discriminant Validity where the value is obtained from cross loading measurements with latent constructs. If the correlation of the construct with the measurement is better than the value of the other constructs, then the indicator is better than the other constructs. Discriminant validity can also be measured by looking at the value of the square root average extracted (AVE) (Arikunto, 2013).In this study, the criteria used is to see the value of cross loading.

Table 2. Discriminant Validity With Cross-Loadings

Indicator	Londovskin	Compotones	Work	Employee	Information
indicator	Leadership	Competence	Motivation	Performane	iniormation
KP(X1.1)	0.805	0.675	0.752	0.703	Valid
KP(X1.2)	0.747	0.579	0.668	0.645	Valid
KP(X1.3)	0.834	0.653	0.769	0.752	Valid
KP(X1.4)	0.802	0.650	0.795	0.662	Valid
KP(X1.5)	0.771	0.655	0.764	0.624	Valid
KP(X1.6)	0.782	0.739	0.741	0.718	Valid
KP(X1.7)	0.815	0.675	0.782	0.727	Valid
KP(X1.8)	0.822	0.651	0.789	0.616	Valid
KM(X2.1)	0.596	0.808	0.610	0.611	Valid
KM(X2.2)	0.757	0.873	0.792	0.686	Valid
KM(X2.3)	0.723	0.844	0.710	0.715	Valid
KM(X2.4)	0.663	0.799	0.664	0.573	Valid
MK(Z.1)	0.829	0.758	0.839	0.673	Valid
MK(Z.2)	0.820	0.762	0.851	0.704	Valid
MK(Z.3)	0.799	0.681	0.811	0.763	Valid
MK(Z.4)	0.767	0.645	0.798	0.639	Valid
MK(Z.5)	0.782	0.669	0.866	0.726	Valid
MK(Z.6)	0.748	0.673	0.828	0.771	Valid
KK(Y.1)	0.646	0.622	0.649	0.818	Valid
KK(Y.2)	0.745	0.671	0.728	0.836	Valid

KK(Y.3)	0.692	0.662	0.696	0.833	Valid
KK(Y.4)	0.675	0.635	0.666	0.815	Valid
KK(Y.5)	0.680	0.569	0.696	0.741	Valid
KK(Y.6)	0.665	0.588	0.679	0.758	Valid

Composite Reliability

Composite reliability is used to measure the consistency of the instrument using WarpPLS 3.0 software. The value of composite reliability is indicated by the value of composite reliability and Cronbach's Alpha. A construct is declared reliable if the composite reliability value is > 0.70 and Cronbach's alpha > 0.60 (Solihin & Ratmono, 2013). The results of the composite reliability test are presented in Table 3. Based on Table 3., a significant composite reliability value was obtained from each variable, namely leadership (0.933), competence (0.899), employee performance (0.915), work motivation (0.931). The value of Cronbach's Alpha also shows significant results, namely leadership (0.918), competence (0.851), employee performance (0.888), work motivation (0.911). All composite reliability values show numbers more than 0.70 and Cronbach's Alpha shows numbers more than 0.60 so it can be concluded that each construct has high reliability.

Tablee 3. Composite Reliability

Vari	able	Cronbach's Coefficients β>0,600	Alpha	Composite Reliability Coefficients β>0,700	Information
X1	Leadership	0.918		0.933	Reliable
X2	Competence	0.851		0.899	Reliable
Z	Work Motivation	0.911		0.931	Reliable
Υ	Employee Performance	0.888		0.915	Reliable

Inner Model Test Results

Structural evaluation which includes model fit, path coefficient, and R2. The model fit test was carried out before conducting the path analysis significance test The results of the model fit output, path coefficient and R2 are presented in Table 4. Based on the calculations in Table 4., showing that Model Fit describes how well the model we built, it can be seen in the Standardized Root Mean Square Residual (SRMR) indicator. and Normal fit index (NFI) while the criteria are SRMR has a value of < 0.10 or 0.08 and NFI produces a value between 0 and 1. So it can be seen in Table 4., that the SRMR value = 0.066 which indicates that the model we built match between correlations. While the NFI value = 0.729 where the value is close to 1 which means that the model we build is quite appropriate.

Table 4. Model Fit

Indicator	Saturated Model	Estimated Model		
SRMR	0.066	0.066		
d_ULS 1.298		1.298		
d_G	1.364	1.364		
Chi-Square 815.435		815.435		
NFI	0.729	0.729		

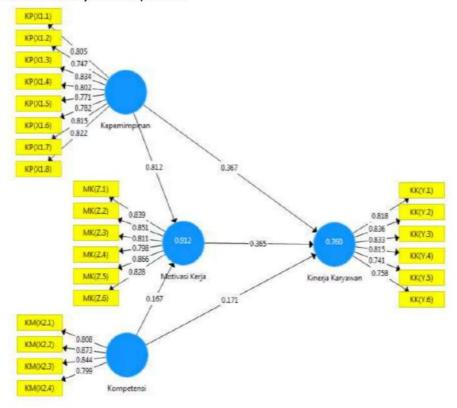
Path Analysis Results

In calculating the path analysis that there are 2 two indicators that can be seen, namely P-Values and Original Sample (OS). If the P Values < 0.05 then the relationship formed has a significant effect, whereas if the P Values > 0.05 then it can be said to be insignificant. If you want to know the direction of influence, you can look at the value of the original sample, if the original sample is positive then the direction of the influence is positive, while if the original sample is negative, the direction of the effect is negative. The results of the path analysis are presented in Table 5.

Table 5. Path Coefficient Result

Indicator	Original Sample (O)	Sample Mean (M)	Standard Deviation (STDEV)	T Statistics (O/STDE V)	P Values	Annotation
Leadership-> Employee Performance	0.367	0.342	0.181	2.022	0.044	Leadership Affect Employee Performance
Leadership -> Work Motivation	0.812	0.813	0.046	17.813	0.000	Leadership Affect Work Motivation
Competence - > Employee Performance	0.171	0.173	0.148	1.156	0.248	Competence Has No Effect On Employee Performance
Competence-> Work Motivation	0.167	0.163	0.051	3.260	0.001	Competence Affect Work Motivation
Work Motivation -> Employee Performance	0.365	0.371	0.184	1.984	0.048	Work Motivation Affect Employee Performance

Figure 2. Model Pengujian Partial Least Square WarpPLS 3.0



R Square (R2) Analysis Results

Analysis of R square (R2) is the coefficient of determination used to see the ability of exogenous variables to explain endogenous variables. The results of the R Square analysis show that the independent variables of leadership, competence and work motivation have an effect of 0.760 or 76%. While the independent variable where the variable Employee Performance as the dependent variable and the independent variable leadership and competence give an effect of 0.912 or 91.2%. The results of the R square analysis are presented in Table 6 and Figure 2.

Table 6. Results of R Square (R2) analysis

	R Square	R Square Adjusted
Employee Performance	0.760	0.754
Work Motivation	0.912	0.911

DISCUSSION

The Effect of Leadership on Work Motivation

Based on the results of data analysis, there are several aspects that must be interpreted to prove whether the hypothesis is accepted or rejected. The significance level is at the P-values of (0.000) or below 0.05 so that it can be proven that there is an influence of leadership variables on work motivation. Thus, leadership plays a role in increasing work motivation variables.

Data analysis and interpretation of the results of data processing showed that the leadership variable had a positive and significant effect on work motivation. This means that Ho is rejected and Ha is accepted. Therefore, it can be concluded that leadership has a positive and significant effect on work motivation. This is due to aspects related to leadership that have a positive impact on work motivation. This is also supported by the results of descriptive analysis which states that in general respondents agree or give a positive response to aspects of leadership, competence, work motivation and employee performance on the questionnaire.

Based on data analysis, it is proven that the leadership variable has an influence on work motivation, meaning that to increase work motivation, leadership needs to be improved. The nature of the influence of the leadership variable on work motivation is positive or the original sample value (0.812) it can be interpreted that the increase in leadership is in line with the increase in work motivation, which means that if the leadership is good, the work motivation will automatically be good too.

The Effect of Competence on Work Motivation

The results showed that the significance level (P-value) for the competency variable was (0.001) below 0.05. This proves that there is an influence of the competence variable on work motivation. Thus it can be concluded that the role of the competence variable to increase the work motivation variable is very important. This result is also supported by the original sample value of 0.167, which means that the increase in competence is in line with the increase in work motivation, meaning that if competence increases, work motivation will automatically increase.

Based on data analysis and interpretation of the results of data processing, it can be concluded that the competence variable has a positive and significant effect on work motivation. Thus, Ho is rejected and Ha is accepted. Therefore, it can be concluded that competence has a positive and significant effect on work motivation. This is due to aspects related to competence that have a positive impact on work motivation.

The Effect of Leadership on Employee Performance

The results showed that the significance level (P-value) for the leadership variable was (0.000) below 0.05. This proves that there is an influence of leadership variables on work motivation. Thus it can be concluded that the role of leadership variables to improve employee performance variables is very important. This result is also supported by the original sample value (0.663), which means that the increase in leadership is in line with the increase in employee performance. This means that if leadership increases, employee performance will automatically increase.

Based on data analysis and interpretation of the results of data processing, it can finally be concluded that the leadership variable has a positive and significant effect on employee performance. Thus, Ho is rejected and Ha is accepted. Therefore, it can be concluded that competence has a positive and significant effect on employee performance. This is due to aspects related to leadership that have a positive impact on employee performance.

The Effect of Competence on Employee Performance

The results showed that the significance level (P-value) for the competency variable was (0.098) above 0.05. This proves that there is no influence of the competence variable on employee performance. Thus it can be concluded that the role of the competence variable to improve employee performance is very important. This result is also supported by the original sample value (0.663), which means that the increase in leadership is in line with the increase in employee performance. This means that if leadership increases, employee performance will automatically increase.

Based on data analysis and interpretation of the results of data processing, it can finally be concluded that the competence variable has a positive but not significant effect on employee performance. Thus, Ho is accepted and Ha is rejected. Therefore, it can be concluded that competence has no significant effect on employee performance.

V. CONCLUSIONS AND SUGGESTIONS

Based on the results of the analysis and discussion that have been described in depth, the conclusions in this study are: (1) leadership has a positive and significant effect on work motivation and employee performance. The leadership at PKP-RI Jember Regency has been implemented well, therefore this good leadership must be improved continuously because it is proven to increase work motivation and employee performance. Employees who have high work motivation will finish their work on time, which means their performance will also increase; (2) the competencies possessed by employees affect work motivation. This means that the competencies possessed by PKP-RI employees in Jember Regency can increase motivation at work. Thus, it is expected that employees will continue to improve their competencies in order to increase work motivation; (3) competence has no effect on employee performance. Therefore the PKP-RI is required to continue to improve the competence of employees so that they have competencies that are in accordance with the needs of the organization; (4) work motivation has an effect on employee performance. This indicates that the work motivation of PKP-RI employees in Jember Regency is good, therefore this good thing must be maintained and if it can be improved.

Based on the results of the research and discussion, the things that need to be suggested in this research are: (1) for the Indonesian Employee Cooperative Center (PKP-RI) to continue to improve leadership and competence so that work motivation increases and can have an influence on employee performance as testing which is conducted; (2) for future researchers, it is expected to increase the number of samples and add and look for other factors that affect employee performance other than the variables of leadership, competence and work motivation; (3) the rejection of the fourth hypothesis, which is about the effect of competence on employee performance, it is necessary to further examine the causes.

REFERENCES

- 1) Adam, F., & Kamase, J. (2019). The effect competence and motivation to satisfaction and performance. *International Journal of Scientific and Technology Research*, 8(3), 132–140.
- 2) Andriani, S., Kesumawati, N., & Kristiawan, M. (2018). The influence of the transformational leadership and work motivation on teachers performance. *International Journal of Scientific and Technology Research*, 7(7), 19–29.
- 3) Ardianti, F. E., Qomariah, N., & Wibowo, Y. G. (2018). PENGARUH MOTIVASI KERJA, KOMPENSASI DAN LINGKUNGAN KERJA TERHADAP KEPUASAN KERJA KARYAWAN (Studi Kasus Pada PT. Sumber Alam Santoso Pratama Karangsari Banyuwangi) EFFECT. *Jurnal Sains Manajemen & Bisnis Indonesia*, 8(1), 13–31.
- 4) Arikunto, S. (2013). Prosedur Penelitian: Suatu Pendekatan Praktik. In *Jakarta: Rineka Cipta* (Ed. Revisi). https://doi.org/10.1017/CBO9781107415324.004
- 5) Astuti, S. D., Subagyo, H., & Adriyanto, Y. (2011). DAMPAKNYA TERHADAP KINERJA PEGAWAI (Studi pada Balai Penelitian dan Pengembangan Agama Kementrian Agama). *BENEFIT Jurnal Manajemen Dan Bisnis*, 15, 17–28.
- 6) Ataunur, I., & Ariyanto, E. (2015). Pengaruh Kompetensi dan Pelatihan terhadap Kinerja Karyawan PT. Adaro Energy Tbk. *Telaah Bisnis*, *16*(2), 135–150.
- 7) Atikah, K., & Qomariah, N. (2020). The effect of leadership style, organizational culture and motivation on employee performance. *Jurnal Manajemen Dan Bisnis Indonesia*, 6(2), 216–227. https://doi.org/10.5267/j.msl.2020.2.008
- 8) Azhad, M. N., Anwar, & Qomariah, N. (2015). Manajemen Sumber Daya Manusia. Jember: Cahaya Ilmu.
- 9) Bahri, S., Basalamah, S., Kamse, J., & Bijang, J. (2018). The effect of islamic leadership, competence and compensation on work dicipline and teacher performance of madrasah aliyah in makassar city. *International Journal of Scientific and Technology Research*, 7(12), 137–143.
- 10) Basalamah, M. S. (2017). The Influence Of Motivation, Competence And Individual Characteristics On Performance Clerk (The Study) In The City Of Makassar. *International Journal of Scientific & Technology Research*, 6(12), 148–153.
- 11) Belrhiti, Z., Damme, W. Van, Belalia, A., & Marchal, B. (2020). The effect of leadership on public service motivation: a multiple embedded case study in Morocco. *BMJ Open*, 1–3. https://doi.org/10.1136/bmjopen-2019-033010
- 12) Demirhan, B. S., Gezginci, E., & RN, S. G. (2020). The Effect of Leadership Behaviours of Nurse Managers on Nurses' Work Motivation. *International Journal of Caring Sciences*, *13*(1), 381–391.
- 13) Djamaludin, M. (2009). Pengaruh Komitmen Organisasional, Pengembangan Karier, Motivasi Kerja Dan Karakteristik Individual Terhadap Kepuasan Kerja Dan Kinerja Pegawai Pemerintah Kabupaten Halmahera Timur. *Jurnal Ilmu Ekonomi Dan Manajemen*, 5(2), 1–80.
- 14) Fonseca, L., & Costa, D. (2020). The role of work motivation as a mediator on the influence of education-training and leadership style on employee performance. *Management Science Letters*, 10, 1497–1504. https://doi.org/10.5267/j.msl.2019.12.017
- 15) Ghozali, I. (2013). Aplikasi Analisis Multivariat dengan Program IBM SPSS 21 Update PLS Regresi . . Semarang: BP

- Universitas Diponegoro.
- 16) Ghozali, I. (2016). Aplikasi Analisis Multivariete Dengan Program IBM SPSS 23. In *Universitas Diponegoro* (Edisi 8). https://doi.org/10.3929/ethz-b-000238666
- 17) Gomes, F. C. (2010). Manajemen Sumber Daya Manusia. Yogyakarta: ANDI Offset.
- 18) Hafifi, M. A., Qomariah, N., & Arifin, A. (2018). PENINGKATAN KINERJA BERBASIS LINGKUNGAN KERJA, GAYA KEPEMIMPINAN, DAN PELATIHAN KERJA PADA KARYAWAN BAGIAN PRODUKSI PT. MITRATANI DUA TUJUH JEMBER. Jurnal Manajemen Dan Bisnis Indonesia Vol., 2(1), 212–214.
- 19) Hariandja, E. (2007). Manajemen Sumber Daya Manusia. Jakarta: Grasindo.
- 20) Harin, I. (2014). Pengaruh Motivasi kerja, lingkungan kerja, dan budaya organisasi terhadap kinerja karyawan dan dampaknya pada kinerja Bank Aceh Syariah di Kota Banda Aceh. *Jurnal Magister Manajemen*, *V*(1), 42–56. Retrieved from https://www.google.com/url?sa=t&rct=j&q=&esrc=s&source=web&cd=1&cad=rja&uact=8&ved=2ahUKEwiHnMrM7dvj AhWKpl8KHZ8FD2gQFjAAegQlAxAC&url=http%3A%2F%2Fjournal.umy.ac.id%2Findex.php%2Fbti%2Farticle%2Fdownload%2F2451%2F2431&usg=AOvVaw2eWz9ILOSzjcSKDquKhp8z
- 21) Hasibuan. (2018). Manajemen Sumber Daya Manusia (Ed. Revisi). Jakarta: PT Bumi Aksara.
- 22) Hasibuan, M. S. P. (2016). Manajemen Sumber Daya Manusia: Edisi Revisi. Jakarta: Bumi Aksara.
- 23) Hidayah, T., & Tobing, D. S. K. (2018). The influence of job satisfaction, motivation, and organizational commitment to employee performance. *International Journal of Scientific and Technology Research*, 7(7), 122–127.
- 24) https://mitradhuafa.com/5-indikator-kinerja-utama-koperasi/. (2019).
- 25) Hutapea, T. (2008). Kompetensi Pluss. Jakarta: Gramedia Pustaka Utama.
- 26) Iman, N., & Lestari, W. (2019). The effect of leadership on job satisfaction, work motivation and performance of employees: Studies in AMIK Yapennas Kendari. African Journal of Business Management, 13(14), 465–473. https://doi.org/10.5897/AJBM2019.8794
- 27) Indarti, Y. D. (2018). THE EFFECT OF COMPETENCE AND COMPENSATION TO MOTIVATION OF EMPLOYEES AND ITS IMPACT ON EMPLOYEE PERFORMANCE IN THE PERSONNEL AND TRAINING BOARD OF KARAWANG REGENCY. *AFEBI Management and Business Review (AMBR)*, 3(1), 52–68.
- 28) Istanti, E., Gs, A. D., Budianto, F., Noviandari, I., & Sanusi, R. (2020). The influences of motivation, work milieu, and organizational commitment on teacher performance in MTS Negeri 4 (Public Islamic School), Surabaya East Java. *International Journal of Innovation, Creativity and Change*, 13(2), 629–642.
- 29) Khaliq, M., Usman, A., & Ahmed, A. (2021). Effect of Leadership Style on Working Culture and Employees Motivation. *The Journal of Educational Paradigms*, 03(01), 166–170. https://doi.org/10.47609/0301052021
- 30) Kurniawan, R. A., Qomariah, N., & Winahyu, P. (2019). Dampak Organizationlal Citizenship Behavior, Motivasi. *Jurnal Penelitian IPTEKS*, 4(2), 148–160.
- 31) Kurniawati, D., & Tobing, D. L. S. (2019). The effect of motivation, working environment, and self leadership on lecturer performance at politeknik negeri jember. *International Journal of Scientific and Technology Research*, 8(7), 820–825.
- 32) Mananeke, L., Mandey, S., & Mufidah, M. (2014). Analisis Tingkat Pendidikan, Kompetensi Dan Kompensasi Terhadap Kinerja Karyawan Pada Pt. Asuransi Jasaraharja Putera Manado. *Jurnal Riset Ekonomi, Manajemen, Bisnis Dan Akuntansi,* 2(2), 1339–1348. https://doi.org/10.35794/emba.v2i2.4726
- 33) Mangkunegara, A. A. A. P. (2010). Manajemen Sumber Daya Manusia, Cetakan Kedua. Bandung: PT Remaja Rosdakarya.
- 34) Mathis, L. R., & Jackson, H. J. (2011). Human Resource Management (edisi. 10). Jakarta: Salemba Empat.
- 35) Mayangsari, L., Restianti, T., Saputra, J., & Rahadi, R. A. (2020). The relationship between self-employed motivation and individual work performance among online drivers in West Java, Indonesia. *International Journal of Innovation, Creativity and Change*, 13(3), 513–530.
- 36) Meidita, A. (2019). Pengaruh Pelatihan dan Kompetensi Terhadap Kepuasan Kerja Melalui Motivasi Kerja. *Maneggio: Jurnal Ilmiah Magister Manajemen, 2*(2), 226–237.
- 37) Muhammad Arifin, H. (2015). The influence of competence, motivation, and organisational culture to high school teacher job satisfaction and performance. *International Education Studies*, 8(1), 38–45. https://doi.org/10.5539/ies.v8n1p38
- 38) Mustikawati, E., & Qomariah, N. (2020). The Effect of Education , Training and Competency on Teacher Performance. International Journal of Business and Management Invention (IJBMI), 9(10), 14–20. https://doi.org/10.35629/8028-0910031420
- 39) Nawawi, H. H. (2008). Manajemen Sumber Daya Manusia, Yogyakarta: Gadjah Mada University Press.
- 40) Ngattemin, & Arumwati, W. (2012). PENGARUH KOMPETENSI DAN KOMPENSASI TERHADAP MOTIVASI KERJA KARYAWAN HOTEL DI KABUPATEN KARO PROVINSI SUMATERA UTARA. *Jurnal Riset Akuntansi Dan Bisnis*, 12(September), 80–92.

- 41) Parashakti, R. D., Fahlevi, M., & Ekhsan, M. (2020). The Influence of Work Environment and Competence on Motivation and Its Impact on Employee Performance in Health Sector. *Advances in Economics, Business and Management Research*, 135, 259–267.
- 42) Permana, A., Aima, M. H., Ariyanto, E., & Nurmahdi, A. (2019). The effect of leadership style, motivation and discipline of employee performance with understanding of islamic work ethics. *International Journal of Scientific and Technology Research*, 8(8), 1098–1106.
- 43) Pinca, E. C. (2015). The Mobile Teachers Profile Competencies Performance And Problems In The Department Of Education Division Of Northern Samar Philippines. *International Journal of Scientific & Technology Research*, 4(8), 45–50.
- 44) Prahiawan, W., Sultan, U., & Tirtayasa, A. (2017). PENGARUH KOMPETENSI KARYAWAN DAN LINGKUNGAN KERJA TERHADAP KINERJA KARYAWAN MELALUI MOTIVASI KERJA SEBAGAI VARIABEL INTERVENING (Studi Pada PT. Krakatau Bandar Samudera). *Jurnal Riset Bisnis Dan Manajemen Tirtayasa Mempengaruhi*, 1(2), 149–158.
- 45) Priyono, B. H., Qomariah, N., & Winahyu, P. (2018). PENGARUH GAYA KEPEMIMPINAN, MOTIVASI GURU DAN LINGKUNGAN KERJA FISIK TERHADAP KINERJA GURU SMAN 1 TANGGUL JEMBER. *JURNAL MANAJEMEN DAN BISNIS INDONESIA*, 4(2), 144. https://doi.org/10.32528/jmbi.v4i2.1758
- 46) Qomariah, N. (2012). Pengaruh Budaya Organisasi, Kepemimpinan Dan Komitmen Organisasi Terhadap Kinerja Dosen Pada Perguruan Tinggi Swasta Di Kabupaten Jember. *Conference In Business, Accounting, And Management (CBAM)*, 1(3), 787–801.
- 47) Qomariah, N., Hermawan, H., Isnaini, N. H., & Azhad, M. N. (2020). How to Improve Employee Performance at Level 1 Health Facilities During the Covid 19 Pandemic? *International Journal of Engineering Research and Technology*, 13(9), 2511–2518
- 48) Qomariah, N., Warsi, W., & Sanosra, A. (2020). How to Improve Vocational Teacher Performance?
- 49) Rahim, A., Syech, S., & Zahari, M. (2017). PENGARUH LINGKUNGAN KERJA DAN KOMPETENSI TERHADAP MOTIVASI KERJA SERTA DAMPAKNYA TERHADAP KINERJA PEGAWAI PADA DINAS PENDIDIKAN KABUPATEN TANJUNG JABUNG TIMUR. *Jurnal Manajemen Dan Sains*, 2(2), 133–149.
- 50) Rande, D. (2016). Pengaruh kompetensi terhadap kinerja pegawai pada dinas perhubungan, komunikasi dan informatika kabupaten mamuju utara. *E Jurnal Katalogis*, *4*, 101–109.
- 51) Sappe, S., Rante, Y., Tuhumena, R., & Bharanti, B. E. (2016). Effect of Leadership on Employee's Performance Mediated by Cultural Organization, Work Commitment and Motivation. *Journal of Economics and Behavioral Studies (ISSN:*, 8(2), 101–107.
- 52) Sari, W., Qomariah, N., & Setyowati, T. (2020). The Role of Emotional Intelligence, Spiritual Intelligence And Work Motivation In Improving The Performance of Hotel Employees. *International Journal of Economics and Management Studies*, 7(6), 112–118. https://doi.org/10.14445/23939125/ijems-v7i6p116
- 53) Setiawati, T. (2017). Pengaruh Kompetensi Kerja Terhadap Kinerja Dosen. Media Pendidikan, Gizi, Dan Kuliner, 1(1), 1–5.
- 54) Siagian, M. (2018). EFFECT OF LEADERSHIP, TRAINING, AND HUMAN RESOURCES COMPETENCY TO EMPLOYEE PERFORMANCE THROUGH MOTIVATION AS INTERVENING VARIABLES. *E-Jurnal Apresiasi Ekonomi*, *6*(2), 92–102.
- 55) Siagian, S. P. (2015). Manajemen Sumber Daya Manusia. Edisi pertama Cetakan Keduapuluh Tiga. Jakarta: Bumi Aksara.
- 56) Simamora, H. (2006). Manajemen Sumberdaya Manusia. Yogyakarta: Sekolah. Tinggi Ilmu Ekonomi YKPN.
- 57) Sugiyatmi, Minarsih, M. M., & Edward Gagah. (2016). Pengaruh Motivasi, Gaya Kepemimpin Dan Lingkungan Kerja Terhadap Disiplin Kerja Serta Dampaknya Terhadap Kinerja Karyawan Di Pt Bina San Prima. *Journal Of Management*, 2(2).
- 58) Sugiyono. (2013). Metode Penelitian Pendidikan Pendekatan Kuantitatif, Kualitatif, dan R&D. Bandung: Alfabeta.
- 59) Sujana, E. (2012). Pengaruh Kompetensi, Motivasi, Kesesuaian Peran Dan Komitmen Organisasi Terhadap Kinerja Auditor Internal Inspektorat Pemerintah Kabupaten (Studi Pada Kantor Inspektorat Kabupaten Badung Dan Buleleng). *Jurnal Ilmiah Akuntansi Dan Humanika*, 2(1), 1–27.
- 60) Supriadi, A. D., Suharto, S., & Sodikin. (2018). The effect of competence and organization culture to employee performance with motivation as the mediation variable in the Directorate General of Fiscal balance-Ministry of Finance, Indonesia. *Jurnal Perspektif Pembiayaan Dan Pembangunan Daerah Vol.*, 5(4), 325–336.
- 61) Susanthi, N. I., & Setiawan, A. (2014). The Effect of Leadership Style on Motivation to Improve the Employee Performance. Jurnal Manajemen Transportasi & Logistik, 01(03), 221–226.
- 62) Sutrisno, E. (2015). Manajemen Sumber Daya Manusia(Cetakan ke tujuh). Jakarta: Salemba Empat.
- 63) Sya'roni, Herlambang, T., & Cahyono, D. (2018). DAMPAK MOTIVASI, DISIPLIN KERJA DAN KEPEMIMPINAN KEPALA SEKOLAH TERHADAP KINERJA GURU. *Jurnal Sains Manajemen & Bisnis Indonesia*, 8(2), 131–147.
- 64) Utomo, A. W., Qomariah, N., & Nursaid. (2019). The Impacts of Work Motivation, Work Environment, and Competence

- on Performance of Administration Staff of dr. Soebandi Hospital Jember East Java Indonesia. *International Journal of Business and Management Invention (IJBMI, 8*(09), 46–52.
- 65) Wardani, D. K., Cahyono, D., & Herlambang, Toni Qomariah, N. (2017). PENGARUH GAYA KEPEMIMPINAN TERHADAP KEPUASAN KERJA DAN KINERJA DENGAN KOMITMEN ORGANISASI SEBAGAI VARIABEL INTERVENING DI RUMAH SAKIT ISLAM LUMAJANG EFFECT. Jurnal Sains Manajemen & Bisnis Indonesia, 7(2), 208–231.
- 66) Wijianto, W., Cahyono, D., & Qomariah, N. (2020). How To Improve Employee Performance At The Forest Service. INTERNATIONAL JOURNAL OF SCIENTIFIC & TECHNOLOGY RESEARCH, 9(8), 256–264.
- 67) Zubaidah, R. A. (2016). PENGARUH KEPEMIMPINAN KEPALA SEKOLAH DAN KOMPETENSI GURU TERHADAP MOTIVASI KERJA GURU SERTA IMPLIKASINYA PADA KINERJA GURU DI SMP NEGERI KOTA PALEMBANG. *JURNAL Ecoment Global*, 1(2), 8–20.