ICOSMI 2020

International Conference on Sustainable Management and Innovation









CERTIFICATE

In Recognition of Outstanding Excellence Presented to:

Amalina Maryam Zakiyyah

Universitas Muhammadiyah Jember

"Combining Creativity and Agility, with Inclusion and Collaboration in Disruptive Era"

With Great Appreciation of Your Performance Thank You for Going Above and Beyond Presenting Best Idea and Solution

Bogor, Indonesia September 14th to September 16th, 2020

Dean of **Faculty of Economics** and Management

Prof. Dr. Ir. R. Nunung Nuryartono, M.Si NIP. 19690909 199403 1 001

Head of **Department of Management**

Dr. Wita Juwita Ermawati, S.TP, MM NIP. 19750907 200501 2001

Chairman of ICOSMI

Dr. Mukhamad Najib, S.TP, M.Si NIP. 19760623 200604 1001

ICoSMI 2020

Proceedings of the 1st International Conference on Sustainable Management and Innovation

Bogor, West Java, Indonesia 14-16 September 2020

EDITORS

Eko Ruddy Cahyadi Musa Hubeis Mukhamad Najib Rindah Febriana Suryawati





Proceedings of the 1st International Conference on Sustainable Management and Innovation "Combining Creativity and Agility, with Inclusion and Collaboration in Disruptive Era"

14-16 September 2020, Bogor, West Java, Indonesia

ICoSMI 2020

General Chairs

Mukhamad Najib, IPB University, Indonesia

Technical Programme Chair

Abdul Rashid Abdullah, Universiti Putra Malaysia, Malaysia
Harya Widiputra, Perbanas Institute, Indonesia
Surang Hensawang, Kasetsart University, Thailand
Prapaporn Yangprayong, Songkhla Rajabhat University, Thailand
Achmad Fajar Hendarman, SBM-ITB, Indonesia
Eko Ruddy Cahyadi, IPB University, Indonesia

Conference Organization

Steering Committee

Prof. Dr. Ir. R. Nunung Nuryartono, M.Si IPB University, Indonesia Prof. Dr. Ir. H. Musa Hubeis, MS, Dipl.Ing, DEA IPB University, Indonesia

Prof. Dr. Sudin Harun Universiti Utara Malaysia, Malaysia
Dr. Suhaimi Ab Rahman Universiti Putra Malaysia, Malaysia
Dr. Niversidan Tanashai Kasataset Universiti Putra Malaysia

Dr. Nirundon Tapachai Kasetsart Univ, Thailand
Dr. Ir. Jono M. Munandar, M.Sc IPB University, Indonesia

Organizing Committee

General Chair

Dr. Mukhamad Najib, STP., M.M. IPB University, Indonesia

General Co-Chairs

Prof. Dr. Sudarso Kaderi Wiryono SBM ITB, Indonesia Dr. Hendro Sasongko, Ak, MM, CA Pakuan University, Indonesia

Eko Suwardi, PhD UGM, Indonesia

Prof. Pancanatham Tamil Nadu Teachers Education- India

Dr. Nirundon Tapachai Kasetsart Univ, Thailand
Prof. Dr. Hermanto Siregar Perbanas Institute, Indonesia

Prof. Dr. Hermann Waibel Leibniz University of Hannover, Germany

Risti Permani, P.hD Deakin University, Australia

TPC Chair and Co-Chair

M. Syaefudin A. S.TP. M.Si
Stevia Septiani, SE, M.Si,
Hardiana Widyastuti, S.Hut, MM
IPB University
Dr. Alim Setiawan Slamet, S.TP, M.Si
Lindawati Kartika, SE, M.Si,
Farida Ratna Dewi SE,MM
IPB University
Nurhadi Wijaya, S.TP, M.M
IPB University
IPB University
IPB University
IPB University
IPB University
IPB University

Sponsorship and Exhibit Chair

Eka Dasra Viana, S.E., Ak., M.Acc.

Nurhasanah, S.E

Rindang Matoati SE, M.Sc

Nesti Handayani, SP

IPB University
IPB University
IPB University
IPB University

Workshops Chair

Prof Dr Hari Gursida Bowo Setiyono PhD Dr Nor Siah Jaharuddin

Dr. Abdul Rashid Abdullah Dr. Noor Azlin Ismail

Ali Mutasowiffin . SE , M. Ak

Dr. Zuraina Dato Mansor Dr. Alim Setiawan STP, M.Si

Dr Rer Pol Heti Mulyati STP MT Dr Mukhammad Najib STP, MM Dr Jono M Munandar

Luluk Lusiantoro, Ph.D

Dr Ma'mun Sarma, M.Sc

Dr Eko Ruddy Cahyadi S Hut MM Melia famiola Hariadi , Ph D Dr. Harya Widiputra, ST, MKom,

Prof Surang Hensawang

Dr Ir Anggraini Sukmawati MM Dr Ir Budi Purwanto ME

Prof Dr Prapaporn

Prof. Dr. Yohanes Indrayono

Dr Rer Pol Achmad Fajar Hendarman

Pakuan University, Indonesia Gadjah Mada University

UPM, Malaysia UPM, Malaysia UPM, Malaysia IPB University UPM, Malaysia

IPB University, Indonesia IPB University, Indonesia IPB University, Indonesia IPB University, Indonesia

Gadjah Mada University, Indonesia

IPB University, Indonesia IPB University, Indonesia SBM ITB, Indonesia Perbanas Institute, Indonesia Kasetsaart University, Thailand IPB University, Indonesia IPB University, Indonesia

Songkhla Rajabhat University, Thailand

Pakuan University

SBM ITB

Publicity & Social Media Chair

Ali Mutasowifin, S.E., M.Ak Nisa Zahra, S.TP, M.Si,

Andita Sayekti S.TP, M.Sc

Ita Nuraita A.Md

IPB University

IPB University, Indonesia IPB University, Indonesia IPB University, Indonesia

Publications Chair

Dr. Eko Ruddy Cahyadi, S.Hut MM Dr. Ir. Ma'mun Sarma, MS, M.Ec

Dr. Ir. Budi Purwanto, ME Dr. Ir. Anggraini Sukmawati, MM Dr. Heti Mulyati, S.TP,MT

Rindah F. Suryawati, SE, Ak, M.Acc., CA.

Hanif Fataroh S.Hut.

IPB University, Indonesia IPB University, Indonesia

IPB University, Indonesia IPB University, Indonesia

IPB University, Indonesia

IPB University, Indonesia IPB University, Indonesia

Hut.

Web Chair

Manggala Putra Halim, SE.

IPB University, Indonesia

Panels Chair

Dr Eko Ruddy Cahyadi S Hut MM

Dr Ir Budi Purwanto ME

IPB University, Indonesia IPB University, Indonesia

Technical Program Committee

Farhah Faridah, S.E., M.M. Mita Febtyanisa, S.Pt., M.Si Nurul Hidayati, S.E., M.Si

IPB University, Indonesia IPB University, Indonesia IPB University, Indonesia

Contents

Finance for Sustainability

Green Accounting, Financial Literacy, and Financial Performance: A Case Study on Sukaregang Tannery Industrial Center in Garut, West Java Indonesia	1
Valyanisa Byzzanthi, Wita Juwita Ermawati	
Effect of Credit Sales and Accounts Receivable Control Against Operating Profit In Television Republic Indonesian (TVRI) Muhammad Ryan Fahlevi, David Ahmad Yani	18
Sustainability Challenges in TAPERA Program Towaf Totok Irawan, Dicky Firmansyah	30
The Effect of Inclusion and Exclusion Indexes Towards LQ45 and MSCI Index on the Pattern of Stock Return and Stock Trading Volume Kadek Ary Widyawati, Buddi Wibowo	47
The Comparison of Credit Risk and Its Factors in Conventional and Islamic Banks Atika Nurani Silmi, M. Umar Mai, Iwan Setiawan	66
The Effect of Absenteeism, Workload and Job Satisfaction on Cost Reduction: Case Study at IFRC - CCST Dewi Rosiani, Arief Wibisono Lubis	84
Analysis of the Effect of Agency Problems on Sustainability Practices of Public Companies in Indonesia Raden Rara Yulia Anindya Pranawaningsih, Eka Pria Anas	108
The Effect of Corporate Governance on Tax Avoidance by Company Size as The Moderating Variable Prisila Damayanty, Tania Rambe Putri	136
ESG and Performance: Effect of Government Ownership and Green Bond Issuer Etikah Karyani, Vina Maulina	152
Volatility Spillover between Stock and Bond Returns: Evidence from ASEAN-5 Countries Feny Yurastika, Buddi Wibowo	169
Analysis Semi-Strong Efficiency Market Testing Through of Right Issue Influence on Abnormal Return in Emitens Indonesia Stock Exchange Period 2017-2019	188
Nurul Pathonah, Budi Purwanto, Wita Juwita Ermawati	
Analysis of Covid-19 Impact on Stock's Abnormal Return in Cigarette Sub Sector Companies Listed on BEI May Mulyaningsih, Sri Hartini, Resta Anggraeni, Denis Putra Mahendra	206

muustry 4.0 Anu Future business Sustamability	
Analysis of IT Project Schedule Inaccuracy Muhamad Ardika, Nurmala Nurmala	413
Competitive Strengthening of BUMdesa in Facing Industrial Revolution 4.0 Herman Herman, Dion Ahmad Armadi	426
Impact Mobile Service Quality, Switching Cost Financial, Procedural and Relational to Satisfaction and Loyalty Faiq Ulfi, Maya Ariyanti	435
Increased Competitiveness of Leading Products Based on Bengkulu Robusta Coffee	444
Afif Abdulquddus, Hartrisari Hardjomidjojo, Indah Yuliasih	
The Analysis of The Use of Technology in Stimulating The Customers' Trust and Loyalty From Marketing Perspectives Yulia Nurendah	463
Perceptions and Prospective Analysis of Artificial Intelligence and its impact on Human Resources in the Indonesian Industry 4.0	468
Btari Mariska Purwaamijaya, Andrian Wijaya, Shinta Berliana Shadani The Development Concept of Mobile Augmented Reality (MAR) as an	481
Innovation to Improve Tourism Experience (Study Case in Denpasar City, Bali) Fannisa Fannisa, Herry Irawan, Astri Ghina	
Experience of Business Owner Coffee Shops and Size of Enterprises on	505
Sustainable Perspectives Mokhamad Syaefudin Andrianto, Stevia Septiani, Mukhamad Najib, Hardiana Widyastuti	
Determinants of Millennials' Behaviors Toward Peer-to-Peer Lending	512
Investment Imelda Sitorus, Budi Purwanto, Wita Juwita Ermawati	
Visual Analysis of Data Sales Using the Knime Platform Template - A Study at PT. Soho Global Health Alliance Division Cirebon Eman Sulaiman, Suliyanto Suliyanto, Najmudin Najmudin	526
Organizational Commitment and Intention to Quit of HR Practitioners: A	541
Study from Indonesia Yayan Hadiyat, Nina Sri Indrawati, Mutiah Rana Athifah	
A Preliminary Research on Willingness to Pay Pet Lovers on Services in	560
Animal Health Center Mokhamad Syaefudin Andrianto, Hardiana Widyastuti, Farida Ratna Dewi, Nisa Zahra, Nesti Handayani	
Virtual Tourism In New Normal: Are People Going To Change Their Style Of	568
Travel Temporarily Or Permanently? Iswahyudi Iswahyudi, Izmir Azlan, Hafiz Azlan	
Content Analysis of Tourist Opinion based on Tourism Quality (TOURQUAL) by Text Mining Online Reviews: The Case of Borobudur Risca Septi Widyawati, Herry Irawan, Astri Ghina	585
Measurement of Tourist Satisfaction Based on Destination Attributes Using	602
Kano Model in Tourist Destination: A Case of Borobudur Temple Deacta Ayu Digpasari, Herry Irawan, Astri Ghina	
Unraveling the Disruptive Innovation in Indonesia's Tutoring Field Using Text Mining Wachda Yuniar Rochmah, Gadang Ramantoko, Astri Ghina	620
Consumer Preferences To Use Digital Payment OVO as Study of Industry Development 4.0 in Indonesia (Case Study: Student of Walisongo State	633
Islamic University) Fadillah Isnaeni Fathonah, Nur Huda, Ari Kristin	
Does Financial Literacy Influencing the University Student's Decision to Use M-Payment?	651
Amalina Maryam Zakiyyah, Amri Gunasti, Isti Fadah	

Industry 4.0 And Future Business Sustainability

Does Financial Literacy Influencing the University Student's Decision to Use M-Payment?

Amalina Maryam Zakiyyah¹, Amri Gunasti², Isti Fadah³ {amalinamaryam@unmuhjember.ac.id¹, amrigunasti@unmuhjember.ac.id², istifadah1966@gmail.com³}

Universitas Muhammadiyah Jember^{1,2}, Universitas Jember³

Abstract. Based on the annual data released by We are Social 2020, shows that Indonesia is a country with the highest rate of e-commerce adoption in the world, but is lagging behind in using mobile payments (m-payment). However, it is common to find that m-payment integrated with e-commerce. Why does it happen? To find this out, we conducted this research. The Technology Acceptance Model (TAM) used to parse the decision to use the m-payment technology. Then added financial literacy as antecedent for decision using m-payment. Data collected using questionnaires distributed to students and collected 120 respondents, then analyzed by using SEM. The result showed that the perception of easy to use is not a consideration in using m-payment but rather the perception of usefulness and security. The financial literacy does not influence the intention to use m-payment, but it has an impact on the behavior of using m-payment.

Keywords: mobilepayment, perceived of trust financial literacy, TAM, intention to use, usage behavior

1. Introduction

Internet technology has been considered as one of the instruments accelerating a country's economic growth [1]. Because through the internet many opportunities can be created, many inventions are innovated, many works and knowledge are distributed. The internet makes it easier for economic transactions and the production, consumption and distribution of products and services.

According to data released by Hootsuit in collaboration with, We are Social, there were 175.4 million internet users in Indonesia in January 2020. The number has increased by 17 percent or equivalent to 25 million new users recorded from the previous year [2].

The growth of financial technology as one of the impacts from the development of internet technology in Indonesia. Financial technology

according to Bank Indonesia is the application of technology in the financial system which produces derivative products in the form of new products, services, technology and / or business models [3]. The development of financial technology has benefits for consumers, businesses, and the national economy, especially in terms of efficiency, continuity, security, and reliability of the payment system.

Another impact of the development of the internet is the existence of e-commerce. E-commerce is the activity of buying and selling goods and or services, or the transmission of funds or data through electronic networks, especially the internet. With the development of information technology and software, this has made conventional transactions possible electronically [4].

We Are Social states that Indonesia is a country with the highest level of e-commerce adoption (use) in the world [5]. The data shows 88 percent of the total number of internet users in Indonesia. This indicates that approximately 8 out of 10 internet users in Indonesia have made online purchases [6].

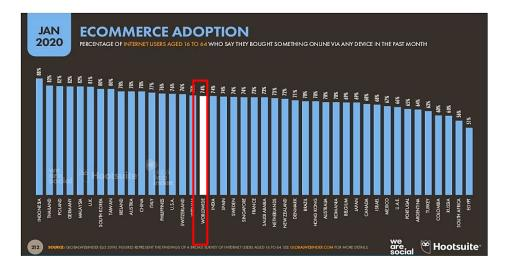


Fig. 1. Ecommerce Adoption Statistic

However, according to We Are Social data, Indonesia is still far behind in the use of financial technology in both banking and other financial facilities. Even still lower than the global average which is indeed low, namely only 33 percent of total internet users who use it [5], [6]. Then mobile payment users as the payment for e-commerce transactions only 24 percent of the internet users. This is contradictory considering the high internet users and the level of e-commerce usage in Indonesia, apparently has not been able to boost the level of financial technology adoption, especially mobile payment.

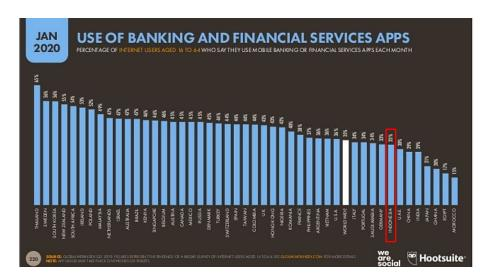


Fig. 2. Use of Banking and Financial Services Apps Statistic

The high level of internet penetration in Indonesia, which has an impact on the high rate of adoption of e-commerce, but not accompanied by the use of financial services and online banking, raises a question mark for academics and practitioners. Therefore, the purpose of this study is to analyze the level of mobile payment acceptance as one part of financial technology integrated with e-commerce.

The current development of banking and financial services is an advanced development with technology. Although the level of financial inclusion in Indonesia is increasing, financial technology has not yet been adopted. One of them is the mode of payment through cellular networks, namely m-payment. Chandra et al. Identified that there are several reasons for the low adoption rate due to the limited attributes of the mobile device and network, the low maturity level of the m-payment solution, limited advantages over other modes of payment, and existing consumer behavior change requirements [7]

The most often model used to determine acceptance of technology is the Technology Acceptance Model (TAM). In its origin model, TAM states that perceived usefulness (PU) and perceived ease of use (PEOU) of the new technology are related to the intention of the consumers to use it (ITU), and finally affect the actual use of the technology (UB) [8], [9].

Over time, the model develops. Some of the researchers offer to add security perceptions as an independent variable of the intention to use e-payment systems [10], [11], [12]. Perception of trust [13], [7], [14]. In another study,

adding attitude variables toward using mobile payment [15], [16] and perceptions about risks [11], [17].

In the 2020 Indonesia Financial Services Authority report on the development of financial technology, announced that the majority of lenders and borrowers are in the age of 19-34 years old [18]. So, the millennial generation is the most active age group in accessing this facility, can say that.

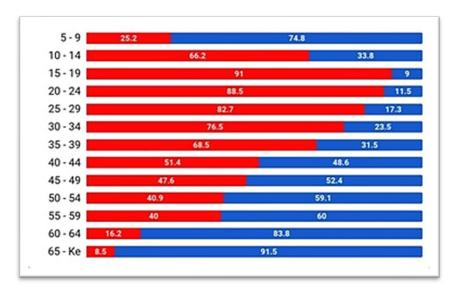


Fig. 3. Internet User Based on Age

Then based on survey data revealed by the Indonesian Internet Service Providers Association (APJII), in terms of age, internet users are mostly in the age group of 15-34 years old or better known as the millennial age group. A millennial is a group of people who were born in the early 1980s to early 2000s [19].

From the results of a survey released by APJII, it identified that based on the level of education, the highest internet users are in higher education both who have not completed college or currently studying diploma, S1, S2, and S3 [19]. However, do these internet users in their young adults and high education have a proper level of financial literacy?

Why is financial literacy necessary?

Financial literacy is considered the knowledge and ability of personal financial management. Without the knowledge of financial concepts, a person will not be able to make the right financial decisions, such as decisions regarding saving, investing, borrowing, and more [20], [21]. A number of studies have

found that a higher level of financial knowledge is often associated with better financial behavior, which in turn contributes to welfare improvement [22].

Previous studies found that students with less financial management knowledge tend to make incorrect financial decisions [23], but improving significantly every year [22]. In contrast to previous studies, a good level of financial literacy does not always have implications for good financial decision making [24]. The survey results show an increase in financial literacy in Indonesia, but still below than Malaysia and Singapore [25]. The development of the internet contributed to the improvement of financial literacy [26], [27].

2. Literature Reviews

2.1 Technology Acceptance Model

TAM has been used extensively to study IT adoption behavior and is considered to be the basic theory for technology acceptance and adoption [9]. This model predicts factors that influence the level of acceptance and use of new technology (28). TAM is a model built based on the Theory of Reasoned Action (TRA) [29]. TRA asserts that the most important determinant of behavior is behavioral intention. Moderate individual behavioral intentions are influenced by attitudes and subjective norms of users towards the behavior of the target behavior.

According to this model, users decide to use a new technology or information system preceded by an intention to use it. This intention is influenced by the perceived usefulness and perceived ease of use. The basic model states that the perceived usefulness (PU) and perceived ease of use (PEOU) of new technology are related to the behavioral intention to use IS, and finally to the actual use of IS [9], [30].

Davis (1989) defines 'perceived ease of use' as the level of user confidence that using new technology will be free of effort, or new technology is easy to use. Previous research has shown that PEOU has a positive effect on ITU [31], [32], [33], [34]. Meanwhile, [35] and [28] did not find evidence that PEOU influenced ITU.

Whereas 'perceived usefulness' is defined as the rate at which users believe that using the system will improve their job performance (e.g. Is using this tool useful for my daily life tasks?) [30]. PU has a positive effect on behavioral intention to use new technology [28], [32], [33]. However, [35] and [34] found no evidence that PU has a positive effect on behavioral intention to use new technology.

Over time, the model develops. Some researchers offer to add security perceptions as an independent variable of the intention to use e-payment systems [10], [11], [12]. Perception of trust [7], [11], [14]. In another study adding attitude variables toward using mobile payment [15], [16] and perceptions about risks [11], [17].

Recognizing as an essential factor influencing adoption for online transactions, especially for monetary transactions, the perceived trust [7], hence data privacy is the key-factor of security features expected from each m-payment procedure [36].

In this article, the researcher will use the basic model of TAM, namely perceived ease of use and perceived usefulness that will be antecedent from the intention to use m-payment. Then we add the perceived trust in the model.

- H1: University students' perceived ease of use of the m-payment has a positive effect on his or her intention to use m-payment
- *H2*: University students' perceived usefulness of the m-payment is positively affecting his or her intention to use m-payment
- H3: University students' perceived the trust of the m-payment is positively affecting his or her intention to use m-payment

2.2 Financial Literacy:

Financial literacy is the ability of people to process economic information and make decisions based on that information regarding financial planning, wealth accumulation, debt, and pensions [20].

Financial literacy is considered to be the knowledge and ability of personal financial management. Without the knowledge of financial concepts, a person will not be able to make financial decisions, such as decisions regarding saving, investing, borrowing, and more [20], [21]. A number of studies have found that a higher level of financial knowledge is often associated with better financial behavior, which in turn contributes to welfare improvement [22].

The level of financial literacy needs to be tested, measured, and evaluated, especially the level of students studying economics, to know the extent to which education related to financial literacy has been successfully applied and affects the future of our society and well-being [37].

Previous research finds that students with less knowledge about financial management tend to make wrong financial decisions [22], [23], but it significantly improved each year [38]. In contrast to previous studies, a good level of financial literacy does not always have implications for good financial decision making [24]. The survey results indicate an increase financial literacy in Indonesia, but it is still below the neighboring countries like Malaysia and

Singapore [25]. The development of the internet contributed to increased financial literacy [26], [27].

- *H4*: University students' financial literacy is positively affecting his intention to use m-payment
- H5: University students' financial literacy is positively affecting his or her usage behavior of m-payment
- *H6*: University students' intention to use m-payment is positively affecting his or her usage behavior of m-payment

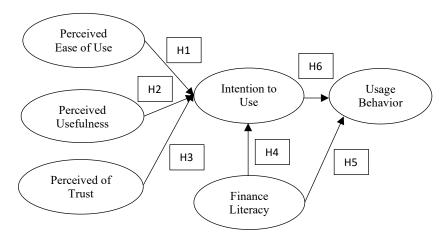


Fig. 4. Framework

3. Methods

This type of research is explanative because it aims to test the hypotheses that have been built from the TAM model. The built framework appears in fig. 4 presents the hypothesis that connects the variables to be studied. It is expected that the model that has been built can measure the ability of PEOU, PU, PT, and student financial literacy as predictor variables for students' intention to use and behavior in using m-payment.

The population we studied was students at three tertiary institutions in Jember Regency, namely the University of Jember, University of Muhammadiyah Jember, and Poltek Jember. We took samples using a sampling technique that was convenient sampling. Finally, it reached the number of

respondents as many as 120 students who became respondents in this study (details can be seen in Table 1).

The data used are primary data, which means that data is collected directly from respondents. The data collection method is through a questionnaire.

The questionnaire distributed consists of 2 major parts, of which the first part is a model of TAM and the second part is about financial literacy which is divided into 2 subsections namely Basic Financial Literacy and Advanced Financial Literacy based on the constructs of Lusardi and Mitchell [20]. The awarding of points is based on the rules, namely 1 for the answer you don't know, 2 for the wrong answer, and 3 for the right answer.

Apart from the financial literacy variables, all are latent variables that require indicators. Measurement of latent variables (exogenous and endogenous variables) was carried out with a Likert scale of 1-5 where 1 for strongly disagree and 5 for strongly agree.

The perceived ease of use (PEOU) variable is the user's perception that m-payment is easy to use, does not require excessive effort, and is easy to become an expert in its use [39]. Perceived Usefulness (PU) is the user's perception that m-payment improves user performance, makes transactions easier, and completes faster [17]. Perceived of Trust (PT) is the user's trust in the m-payment system [7] which means that believing that user data is safe, user's financial data is safe, and payments with vendors are carried out [13].

Endogenous variables in this study are ITU and Usage Behavior. Intention to Use (ITU) is the respondent's intention to use m-payment. Apart from that, it is also the respondent's intention to recommend an m-payment. As well as the respondent's opinion that using m-payment is a pleasant experience [34]. And Usage Behavior is the respondent's response to the behavior of using m-payment. Measurements were made on a Likert scale of 1-5 where 1 for strongly disagree and 5 for strongly agree. Furthermore, the data were analyzed using the Structural Equation Model (SEM) through the AMOS statistical application.

4. Results

4.1 Demographic Profile

Gender	Total	Percentages
Male	33	27.5%
Female	87	72.5%
Campus		

Universitas Jember	34	28.3%
Universitas Muhammadiyah	28	23.3%
Jember		
Politeknik Negeri Jember	58	48.3%
Major Faculty		
Economic and Business	22	18.3%
Computer	20	16.7%
Health	59	49.2%
Education	13	10.8%
Social	6	5.0%
Semester		
2	15	12.5%
4	75	62.5%
6	10	8.3%
8	17	14.2%
10	3	2.5%
Consumption		
Around Rp 30.000 per day	95	79.2%
Around Rp 60.000 per day	16	13.3%
Around Rp 100.000 per day	5	4.2%
Around Rp 150.000 per day	4	3.3%

The table above provided information about the description of the respondents or the demographic conditions of the respondents. It is known that the majority of female respondents (87%) were in semester 4 or second year (75%) of the health major (59%) in the Politeknik Negeri Jember (58%) with a daily consumption value of around Rp 30,000 per day (95%).

 Table 2. Validity Reliability Tests

Variables	CR	AVE
Perceived Easy of Use (39) (34)	0.922	0.799
Perceived of Usefulness (17) (34)	0.910	0.773
Perceived of Trust (7) (13)	0.873	0.696
Intention to Use (34)	0.858	0.668
Actual Usage (Usage Behavior)	0.757	0.757

Financial Literacy (40)	0.868	0.366
-------------------------	-------	-------

4.2 Validity and Reliability Test

Table 3. Validity and Reliability Test Results After Modification

Variable	Indicators	λ	λ^2	e	CR	AVE
	FL2A 0,5 0,250 0,750					
	FL2B	0,71	0,504	0,496		
	FL2C	0,51	0,260	0,740		
\mathbf{FL}	FL2D	0,78	0,608	0,392	0,867	0,501
	FL2E	0,75	0,563	0,438		
	FL2F	0,87	0,757	0,243		
	FL2H	0,70	0,490	0,510		

Tables 2 and 3 showed a description analysis of the data collected from 120 respondents. The data were tested for the validity and reliability of the instrument. Based on the table above all variables have CR values greater than 0.7 so it can be concluded that all variables are reliable. Then most of the indicators have a loading factor (λ) value greater than 0.5 except for 3 indicators for the financial literacy variables. All variables other than financial literacy are considered valid. Therefore, the financial literacy variables were valid, then 3 indicators with a loading factor of less than 0.5 are deleted (shown in table 3).

Table 4. Level of Financial Literacy Respondents

CRITERIA	BASIC FINANCIAL LITERACY		ADVAN FINANO LITER	CIAL
Well Literate	10	8%	10	8%
Sufficient Literate	26	22%	16	13%
Less Literate	35	29%	34	28%
Not Literate	49	41%	60	50%
		100%		100%

The level of financial literacy of respondents that is included in the well literate criteria both at the level of basic financial literacy and advanced financial literacy was only 8%. From 120 respondents there were only 10 people who

have an understanding and trust in financial institutions, financial products and services and have the ability to make financial decisions in using financial products and services. Whereas in the criteria of sufficient literate and less literate, each level does not differ much by around 20% from 120 respondents. Moreover, 40% - 50% of respondents are most in the criteria of not literate. Not literate respondents are considered to not having an understanding or trust in financial services institutions, financial products and services, also not having skills in using financial products and services [41].

4.3 Model Fit Test

Evaluation of the Goodness of Fit criteria is an evaluation of the feasibility test of a model with some criteria for suitability of the index and its cut-off value, in order to state whether a model can be accepted or rejected [42].

Table 5. Goodness of Fit Test

MEASURE OF FIT	STANDARD	BEFORE MODIFICATION		AFTER MODIFICATION		
MODEL <i>CHI-SQUARE</i>		Results 237,58	Fit Index	Results	Fit Index	
SIG. PROBABILITY	≥ 0,05	0,00	Bad fit	0,15	Good fit	
RMSEA	≤ 0,08	0,06	Good fit	0,03	Good fit	
NFI	≥ 0,90	0,87	Marginal fit	0,90	Good fit	
CFI	≥ 0,90	0,95	Good fit	0,99	Good fit	
IFI	≥ 0,90	0,95	Good fit	0,99	Good fit	
RFI	≥ 0,90	0,72	Marginal fit	0,89	Marginal fit	
RMR	≤ 0,05	0,04	Good fit	0,06	Good fit	
GFI	≥ 0,90	0,83	Marginal fit	0,87	Marginal fit	
AGFI	0,80 ≤ AGFI < 0,90	0,78	Bad fit	0,82	Good fit	

Based on the table of the testing the suitability results of the model above, noted that the value of sig. probability and AGFI are in bad fit suitability. Then the NFI, RFI and GFI indicators were still at the marginal fit, so it needs to be modified. After the modification, there were only two indicators that are at marginal fit and it can be said that the model has met the minimum requirements and can be tested hypotheses [42].

4.4 Hypothesis Test

Table 6. Hypothesis Tests

Hypot	hesis	Estimate	S.E.	C.R.	P	Sig.
ITU <	PEOU	-0,205	0,183	-1,120	0,263	Not significant
ITU <	PU	0,446	0,184	2,425	0,015	Significant
ITU <	PT	0,578	0,087	6,625	***	Significant
ITU <	FL	-0,053	0,083	-,641	0,521	Not significant
UB <	ITU	1,105	0,152	7,258	***	Significant
UB <	FL	0,306	0,163	1,880	0,060	Not significant

Table 6 hypothesis testing shows that PEOU and FL have a negative and insignificant effect on ITU, which means H1 and H4 are rejected. PU and PT have a significant positive effect on ITU so that H2 and H3 are accepted. Then ITU and FL are proven to have a significant positive effect and it can be concluded that H5 and H6 are accepted.

5. Discussion

The Perceived Easy of Use has no significant negative effect on students' desire to use the m-payment. Although it has a negative influence, which means that the more increase in the easiness of using m-payment, the more reluctance for the students to use it, but the effect is not significant.

Technology has shifted its role, which previously only became an alternative, but now has moved to become the central player. The application of information technology in almost every life aspects forces end users to become familiar with the digital world and all online. Consequently, the perception of convenience has no longer been in use into consideration in the process of technology adoption.

These results differed from the basic idea of the technology acceptance model by Davis, 1989 [8], that the perception of ease of use is one of the fundamental determinants of user acceptance [14], [15], [17], [34]. However, this finding is in line with the results of a research by Gefen and Straub [30], wherein the perception of convenience is not directly related to the intention of technology adoption.

The perception of usefulness has a significant positive effect on the students' desire to use m-payment. Even before becoming an m-payment user or while becoming a temporary user, respondents have experienced that using m-payment makes transactions at ease and increases their performance, thereby increases the desire to use m-payment. This result is consistent with previous research. So, validated that the perceived usefulness affects the intention to use new technology.

In the condition of the Covid-19 pandemic which requires everyone to reduce activities outside the home and make cashless transactions, making mpayment as a smart solution for transactions. The government even recommended reducing the use of cash, which is considered as one of the media to spread the virus.

Security and trust issues are still proven a driving factor for using m-payment. The results show that the perception of trust has a positive and significant influence on the desire to use. The results of this study are in line with previous findings that perceived security and trust issues are determinants factor in the intention to adopt m-payment [7], [36]. Respondents assume that m-payment nowadays offers security to adjust to what users expected compared to the cash payment mode. Perceived security and trust offered indicates that the m-payment service provider is always trying to improve its services. On the other hand, the massive cashless campaign is encouraged to educate respondents that m-payment is safer than cash.

The level of students' financial literacy was found to have an insignificant negative effect on students' willingness to use m-payment. Due to insignificant results, the high or low level of financial literacy of a student does not determine students to have the desire to take advantage of m-payment. The results found that 40% of respondents did not have basic financial literacy and 50% did not have advanced financial literacy, but apparently had the desire to use m-payment that was quite high, mean 3.76 on a Likert scale 5. Therefore, knowledge, understanding, and skills in financial matters have no impact on respondents' desire to use m-payment. Therefore, it has not been taken into consideration in the respondents' process of decision making in technology adoption.

The students' intentions or desires have a stake in shaping student decisions in using m-payment. The intention to use m-payment positively and significantly influences the decision to use m-payment. This result support the Theory Reasoned Action (TRA), which is the grand theory of TAM, that states the determinant of behavior is behavioral intention. So, the decision to use m-payment occured because of the intention or desire of the respondent [8], [29].

Although many TAM studies only aiming to determine the determinant of intention [7], [17], [39], [43].

The level of student financial literacy has a positive influence on the decision to use m-payment, but no significant effect. Financial literacy is a factor in the use of m-payments. The result is consistent that the desire to use m-payment arisen because it has been considered safer than cash payment. The respondents' literacy level influenced their intents.

It means that the higher the level of financial literacy, the better one will make decisions, including the decision to use m-payment. These results are consistent with previous research, which found that a lack of knowledge about financial management causes risky financial behavior [22], [23], [44].

From the above results, financial literacy does not affect behavioral intention to use m-payments but has a significant effect on the usage behavior of m-payment. This is a contradictory result and is interesting to discuss. Financial literacy is a determinant variable for the decision to use m-payment but not a determinant variable for the intention to use. Intention to use is antecedent to the decision to use. So if financial literacy not a determinant for intention to use so nor the decision to use it. But the respondents seem only considering financial literacy when deciding on using new technology, not in shaping intention.

6. Conclusion, Limitations, and Suggestion

Due to the Covid-19 pandemic, there are large-scale social restrictions (PSBB), and we collected the data on it. PSBB objective is to reduce activities outside the home and prohibit crowding activities to break the chain of spreading of the virus. This condition forces everyone without exception to reduce interactions include transactions, so m-payment is a reasonable solution.

The hypothesis that was developed in the study partly became rejected due to this unusual condition. It rejected the effect perceived ease of use of the students on the intention to use m-payment. It also rejected the impact of students' financial literacy on the intention to use m-payment.

Perceived ease of use and financial literacy did not influence intention to use m-payments, because two variables have shifted to no longer be determinant intentions. Although the new technology of m-payment is hard to use does not become something yet, because of the perceived usefulness and trust much greater than the difficulties.

Literacy level as the knowledge that is a determinant factor in TRA does not apply under these conditions too. Despite the lack of financial literacy, they still

have the intention to use it. Perceived security and trust proved to be a determining factor in the intention to use m-payment because the perceived usefulness can guarantee the safety of the user.

Perceived of usefulness and trust remain as determinant factors of intention to use m-payment. The respondents have no other choices than using m-payment due to pandemic, besides they feel the benefit and safety in m-payment more than cash payment mode.

There are both limitations and excellence that could be found in this paper. Limit because of the results of this study cannot be generalized under normal conditions. Another limit in this study, the control variables of the respondents' demographics have not been analyzed yet. But it is also an advantage because this research is one of the TAM studies in unusual conditions.

Suggestions for further research are to identify the elements of perceived usefulness better in the context of m-payment; to examine two quality factors that are most valuable in the payment industry: transaction speed and convenience. The real-time transactions speed is very supportive in improving performance and influencing perceptions of the benefits of m-payment. A platform that cannot guarantee transaction speed will lose its appeal. Convenience in the transaction is things to be expected because the main advantage of m-payment is the ease of making payments in one way.

References

- [1] Kontan. Internet memacu pertumbuhan ekonomi sebesar 1,25% [Internet]. nasional.kontan.co.id. 2014 [cited 2020 Jul 23]. p. Kebijakan. Available from: https://nasional.kontan.co.id/news/melalui-internet-pacu-pertumbuhan-ekonomi-125
- [2] We are social. Digital 2020: Indonesia DataReportal Global Digital Insights [Internet]. 2020 [cited 2020 Apr 25]. Available from: https://datareportal.com/reports/digital-2020-indonesia
- [3] Bank Indonesia. Teknologi Finansial Bank Sentral Republik Indonesia [Internet]. bi.go.id. 2017 [cited 2020 Jul 23]. Available from: https://www.bi.go.id/id/sistempembayaran/fintech/Contents/default.aspx
- [4] Rouse M. What is e-commerce (electronic commerce)? Definition from WhatIs.com [Internet]. searchcoi.techtarget.com. [cited 2020 Jul 23]. Available from: https://searchcio.techtarget.com/definition/e-

commerce

- [5] Hootsuite, We are social. Digital 2020: what you really need to know We Are Social Singapore [Internet]. 2020 [cited 2020 Apr 25]. Available from: https://wearesocial.com/sg/blog/2020/01/digital-2020-what-you-really-need-to-know
- [6] Ramadhan B. Data Internet di Indonesia dan Perilakunya Tahun 2020 [Internet]. teknoia.com. 2020 [cited 2020 Apr 25]. Available from: https://teknoia.com/data-internet-di-indonesia-dan-perilakunya-880c7bc7cd19
- [7] Chandra S, Srivastava SC, Theng Y-L. Evaluating the Role of Trust in Consumer Adoption of Mobile Payment Systems: An Empirical Analysis. Commun Assoc Inf Syst. 2018;
- [8] Davis FD. Perceived usefulness, perceived ease of use, and user acceptance of information technology. MIS Q Manag Inf Syst. 1989 Sep;13(3):319–39.
- [9] Lippert SK. Investigating postadoption utilization: An examination into the role of interorganizational and technology trust. IEEE Trans Eng Manag. 2007 Aug;54(3):468–83.
- [10] Junadi, Sfenrianto. A Model of Factors Influencing Consumer's Intention to Use E-payment System in Indonesia. In: Procedia Computer Science. 2015. p. 214–20.
- [11] Yang Y, Liu Y, Li H, Yu B. Understanding perceived risks in mobile payment acceptance. Ind Manag Data Syst. 2015;
- [12] Johnson VL, Kiser A, Washington R, Torres R. Limitations to the rapid adoption of M-payment services: Understanding the impact of privacy risk on M-Payment services. Comput Human Behav. 2018;
- [13] Yang Q, Pang C, Liu L, Yen DC, Michael Tarn J. Exploring consumer perceived risk and trust for online payments: An empirical study in China's younger generation. Comput Human Behav. 2015;50:9–24.
- [14] Anthony D, Mutalemwa D. Factors influencing the Use of Mobile Payments in Tanzania: Insights from Zantel's Z-pesa Service. J Lang Technol Entrep Africa. 2014;5(2):69–90.
- [15] Sasithanakornkaew S, Phokiew N, Poonpermpong P, Bumrungrat V, Udomsinkha N, Srisang-on W. Acceptance of Qr Code Payment Technology in Mobile Banking Applications Among Kasetsart

University'S Students 1 Saranthorn Sasithanakornkaew, 2 Navarat Phokiew, 3 Pantakorn Poonpermpong, 4 Valenrudee Bumrungrat, 5 Narisara Udomsinkha, 6 Waritsara Srisang-. In: Proceeding of 124th IASTEM International Conference [Internet]. Krakow, Poland; 2018. p. 7–9. Available from:

http://www.worldresearchlibrary.org/up_proc/pdf/1760-15355195267-9.pdf

- [16] Amalia SNA. Faktor-Faktor Yang Mempengaruhi Minat Individu Terhadap Financial Technology (Fintech) Syariah (Paytren) Sebagai Salah Satu Alat Transaksi Pembayaran (PendekatanTechnology Acceptance Model (TAM) dan Theory Of Planned Behavior (TPB). Iqtishaduna [Internet]. 2018;8(1):57–73. Available from: http://journal.uinmataram.ac.id/index.php/iqtishaduna/article/view/687
- [17] Chen L da. A model of consumer acceptance of mobile payment. Int J Mob Commun [Internet]. 2007 [cited 2019 May 30];6(1):32. Available from: http://www.inderscience.com/link.php?id=15997
- [18] OJK. Perkembangan Fintech Lending. 2020.
- [19] APJII. Penetrasi & Profil Perilaku Pengguna Internet Indonesia Tahun 2018 [Internet]. APJII: Laporan Survei. 2019. Available from: www.apjii.or.id
- [20] Lusardi A, Mitchell OS. The economic importance of financial literacy: Theory and evidence. J Econ Lit. 2014;52(1):5–44.
- [21] Potrich ACG, Vieira KM, Kirch G. How well do women do when it comes to financial literacy? Proposition of an indicator and analysis of gender differences. J Behav Exp Financ [Internet]. 2018;17:28–41. Available from: https://doi.org/10.1016/j.jbef.2017.12.005
- [22] Xiao JJ, Ahn SY, Serido J, Shim S. Earlier financial literacy and later financial behaviour of college students. Int J Consum Stud. 2014 Nov 1;38(6):593–601.
- [23] Chen H, Volpe RP. An analysis of personal financial literacy among college students. Financ Serv Rev. 1998 Jan 1;7(2):107–28.
- [24] Fitriarianti B. PENGARUH LITERASI KEUANGAN, PERILAKU KEUANGAN DAN PENDAPATAN TERHADAP KEPUTUSAN BERINVESTASI [Internet]. Vol. 1, PROSEDING SEMINAR NASIONAL AKUNTANSI. 2018 Feb [cited 2020 Jul 24]. Available from: http://openjournal.unpam.ac.id/index.php/SNU/article/view/941

- [25] Otoritas Jasa Keuangan. Siaran Pers Survei OJK 2019: Indeks Literasi Dan Inklusi Keuangan Meningkat. Sp 58/Dhms/Ojk/Xi/2019. 2019;(November):1.
- [26] Alvara Reasearch Center. THE URBAN MIDDLE-CLASS MILLENIALS INDONESIA: Financial and Online Behavior [Internet]. 2017 [cited 2020 Mar 27]. Available from: www.alvara-strategic.com
- [27] Ningtyas MN. Literasi Keuangan pada Generasi Milenial. J Ilm Bisnis dan Ekon Asia. 2019;13(1):20–7.
- [28] Kustono AS, Nanggala AYA, Mas'ud I. Determinants of the Use of E-Wallet for Transaction Payment among College Students. J Econ Business, Account Ventur. 2020;23(1):85–95.
- [29] Montaño DE. Health Behavior and Health Education: Theory, Research, and Practice. Ann Intern Med. 1992;116(4):350.
- [30] Gefen D, Straub D. The Relative Importance of Perceived Ease of Use in IS Adoption: A Study of E-Commerce Adoption. J Assoc Inf Syst. 2000;1(1):1–30.
- [31] Hatmawan AA. Analisis Niat Konsumen Menggunakan M Payment. Cap J Ekon dan Manaj. 2019 Sep 5;3(1):60.
- [32] Shankar A, Datta B. Factors Affecting Mobile Payment Adoption Intention: An Indian Perspective. Glob Bus Rev. 2018 Jun 1;19(3 suppl):S72–89.
- [33] Sumerta IK, Widyagoca IGPA, Adiandari AM, Herlambang PGD. Analysis of technology acceptance model (TAM) to use E-money in Bali Province. Int J Adv Trends Comput Sci Eng. 2019;8(1. 5 Special Issue):206–11.
- [34] Rahayu FS, Budiyanto D, Palyama D. Analisis Penerimaan E-Learning Menggunakan Technology Acceptance Model (Tam) (Studi Kasus: Universitas Atma Jaya Yogyakarta). J Terap Teknol Inf. 2017;1(2):87–98.
- [35] Phonthanukitithaworn C, Sellitto C, Fong M. User intentions to adopt mobile payment services: A study of early adopters in Thailand. J Internet Bank Commer. 2015 Apr 1;20(1).
- [36] Pousttchi K. CONDITIONS FOR ACCEPTANCE AND USAGE OF MOBILE. mBusiness. 2003;201–10.
- [37] Josef N, Vera J. Financial Literacy And Behavioural Skills: The

- Influence Of Financial Literacy Level On Behavioural Skills. KnE Soc Sci [Internet]. 2017 Mar 19 [cited 2020 Apr 7];1(2):366. Available from: http://www.knepublishing.com/index.php/Kne-Social/article/view/670/2027
- [38] Jorgensen BL. College Student Financial Literacy Survey Welcome! Information and Consent Form. Virginia Tech; 2007 Oct.
- [39] Park SY. An analysis of the technology acceptance model in understanding university students' behavioral intention to use elearning. J Educ Technol Soc. 2009;12(3):150–62.
- [40] Lusardi A, Mitchell OS. How Ordinary Consumers Make Complex Economic Decisions: Financial Literacy and Retirement Readiness. Q J Financ. 2017 Sep 1;7(3).
- [41] Andarsari PR, Ningtyas MN. The Role of Financial Literacy on Financial Behavior. JABE (JOURNAL Account Bus Educ. 2019 Sep 29;4(1):24.
- [42] Ghozali I. Model Persamaan Struktural: Konsep dan Aplikasi dengan Program AMOS 22.0 Update Bayesian SEM. Semarang: Badan Penerbit Universitas Diponegoro. 2014.
- [43] Park SY, Park SY. An Analysis of the Technology Acceptance Model in Understanding University... J Educ Technol Soc. 2009;12(3):150–62.
- [44] Margaretha F, Pambudhi RA. TINGKAT LITERASI KEUANGAN PADA MAHASISWA S-1 FAKULTAS EKONOMI. J Manaj dan Kewirausahaan (Journal Manag Entrep. 2015 Mar 2;17(1):76–85.